



Global Fiscal Policy and Debt Sustainability

Peder Beck-Friis

IMPORTANT NOTICE

Please note that the following contains the opinions of the manager as of the date noted, and may not have been updated to reflect real time market developments. All opinions are subject to change without notice.

As of June 2025

A company of **Allianz** (II)

Summary

- The fiscal outlook has become more uncertain, but the big picture remains mostly unchanged. Debt remains near record highs, and deficits will likely stay above pre-pandemic levels, partly due to rising interest costs.
- Nonetheless, debt remains sustainable in most developed countries. Countries with more fragile positions
 generally plan to tighten. The three notable exceptions are the US, France, and Belgium, where debt is rising
 unsustainably, even more so than last year.
- In our baseline outlook, fiscal policy is broadly neutral ahead. The US structural deficit is likely to stay at 6-7%, with risks of more easing. In the euro area, Germany eases but other countries tighten, keeping the overall deficit at 3-4% in a neutral stance. Meanwhile, the UK runs the tightest policy.
- With deficits already elevated, future downturns will likely push them to historically high levels, potentially ~10% in the US. This may constrain active fiscal easing during recessions, shifting more burden to central banks. In the decade before the pandemic, fiscal space was ample and monetary policy space limited; now, fiscal space is limited and monetary policy space ample.
- We outline five scenarios for US debt, unchanged from last year. In the baseline, debt continues to rise but credibility remains intact given loose Laffer Curve constraints and the dollar's continued (albeit perhaps dented) reserve status. Tail risks a debt crisis or financial repression have increased under Trump but remain unlikely.
- Some form of fiscal consolidation is likely beyond the Secular horizon. While political willingness for that is
 currently low, the interest burden is rising sharply and may change attitudes over time as in previous episodes
 of significant fiscal consolidations in the US.
- *Market implications*: Steeper curves. US fiscal concerns raise the risk of a higher term premium. Less active fiscal policy in future downturns makes front-end rates more attractive.

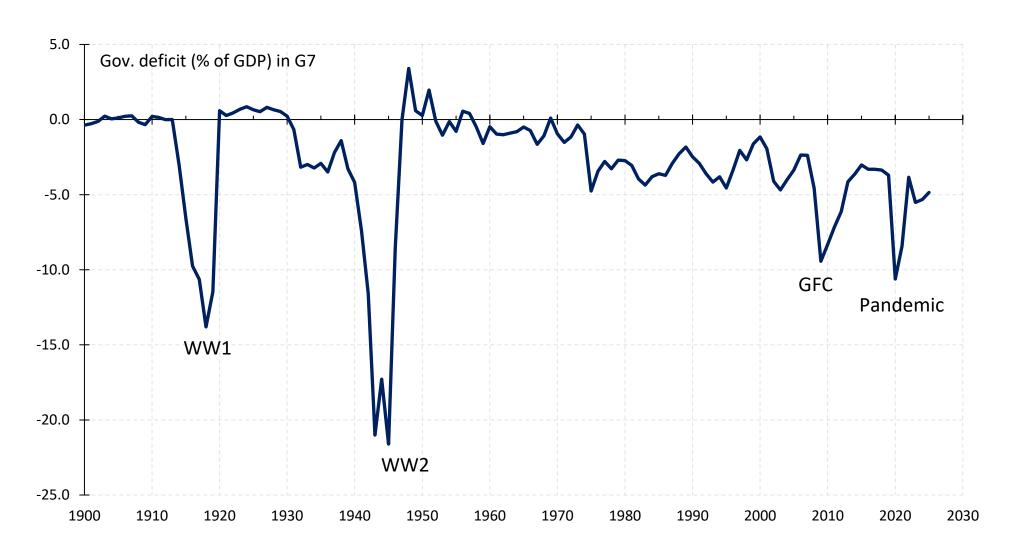
Source: PIMCO as of June 2025

Fiscal deficits and the policy outlook



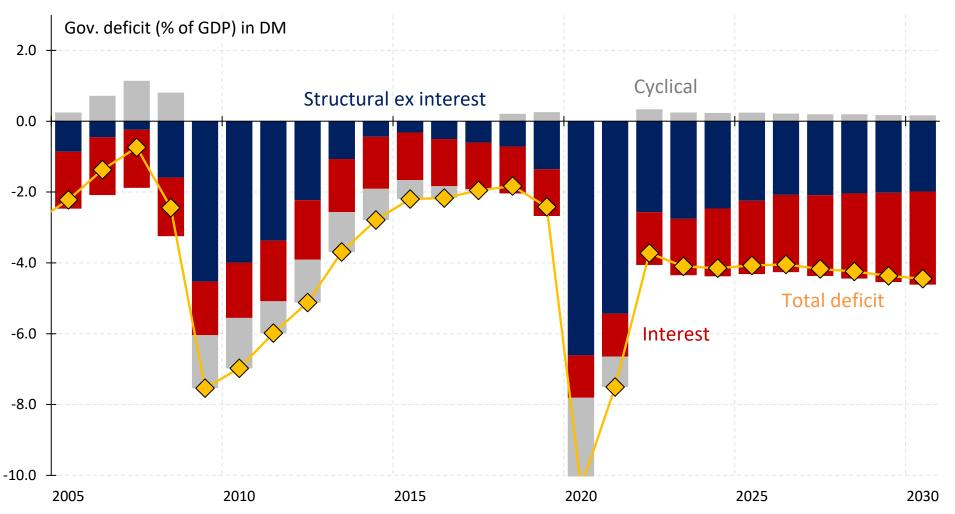
As of June 2025

Deficits remain high, at least outside wars and other crises...



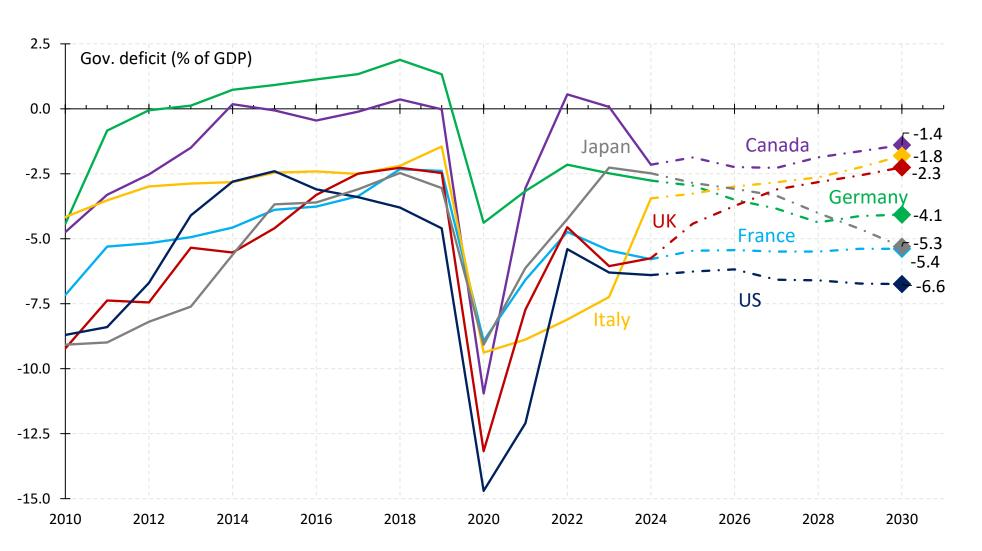
Source: IMF Public Finances in Moderns History, JST macro-history database, IMF WEO as of April 2025, PIMCO calculations. Note: Chart plots deficit-to-GDP across G7 countries, GDP-weighted. Last data point is 2025. Refer to Appendix for additional outlook and risk information.

...and will likely stay higher than pre-pandemic, because of higher interest costs and other spending



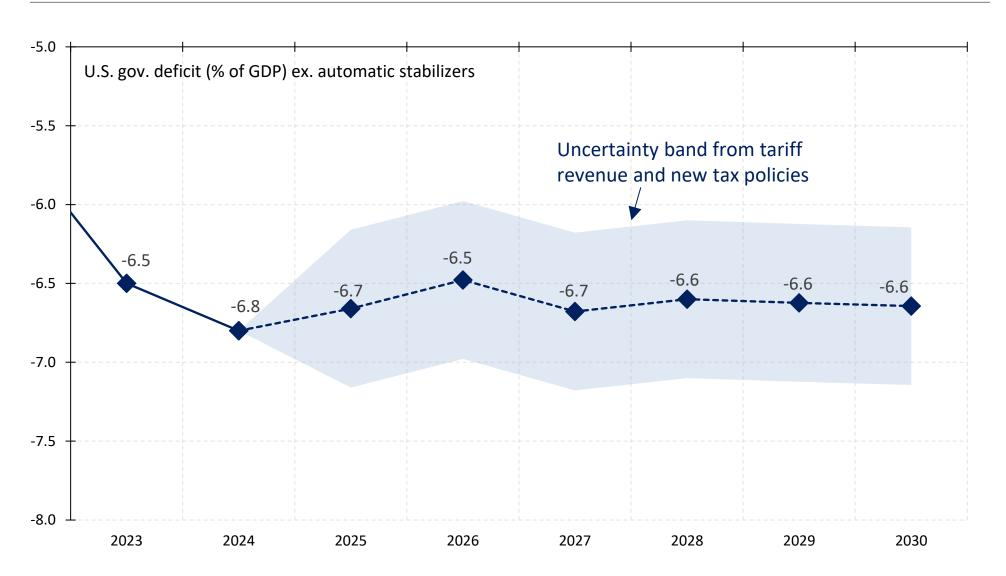
Source: IMF WEO as of April 2025, CBO as of March 2025, PIMCO calculations. *Note*: Chart shows GDP-weighted average of the largest 33 DM countries. All projections are from IMF, apart from the US (CBO, adjusted for the extension of the 2017 Trump tax cuts) and CAD (IMF, adjusted for the Liberal Partly election platform). Refer to Appendix for additional forecast, outlook and risk information.

The deficit outlook is particularly concerning in the US and France



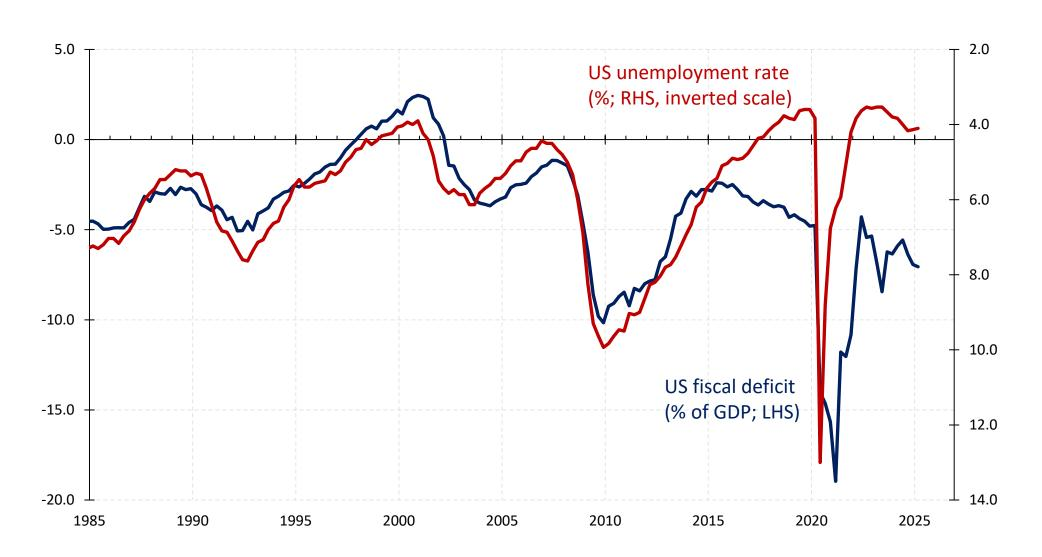
Source: IMF WEO as of April 2025, CBO as of March 2025, PIMCO calculations. *Note*: Chart plots government deficit-to-GDP across G7 countries, plus projections in dashed lines. The US is the federal deficit and projections are from CBO (adjusted for 2017 Trump tax cut extension). For Canada, the numbers are from the Liberal Party election platform. The remaining country deficits are PIMCO projections. Refer to Appendix for additional forecast, outlook and risk information.

In the US, the structural deficit looks to stay at 6-7%, with two-sided risks from Trump policies...



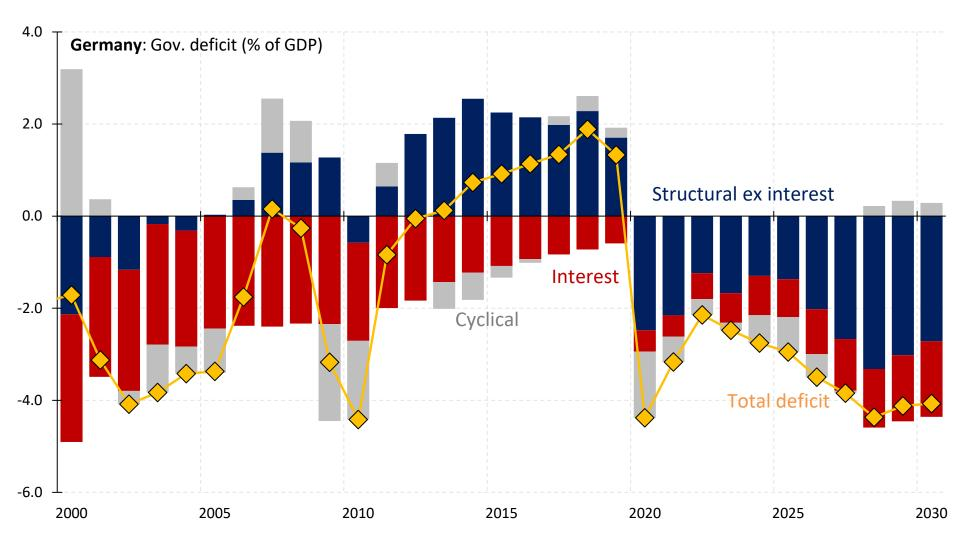
Source: CBO as of March 2025, PIMCO calculations. *Note*: Chart plots federal structural deficit (% of GDP). Projections are from CBO, adjusted for the extension of the 2017 Trump tax cuts. Refer to Appendix for additional forecast, outlook and risk information.

...but future downturns could cyclically push the deficit close to 10%



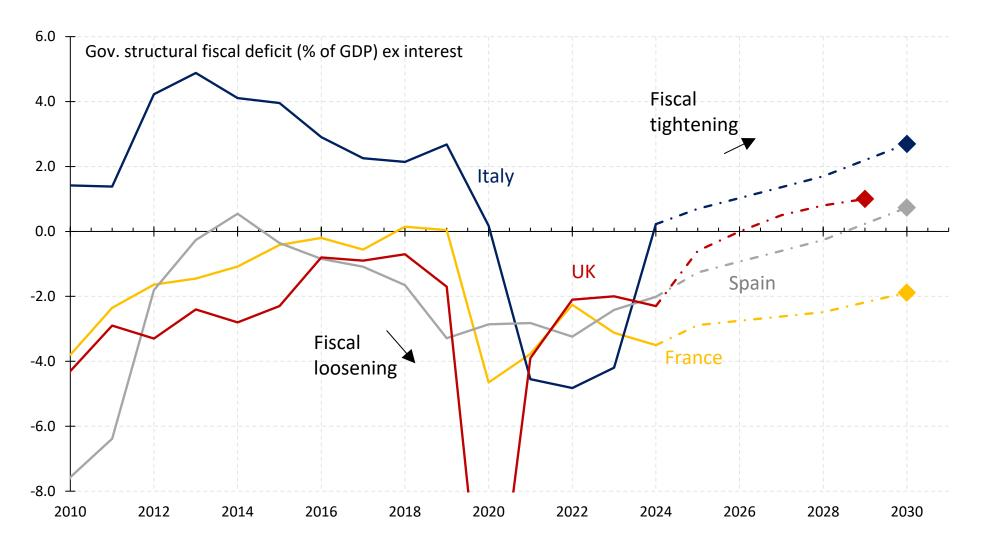
Source: BEA, US Treasury, BLS as of April 2025, PIMCO calculations. Note: The deficit is for the federal government. Refer to Appendix for additional forecast, outlook and risk information.

Germany looks set to ease and its deficit may reach ~4%



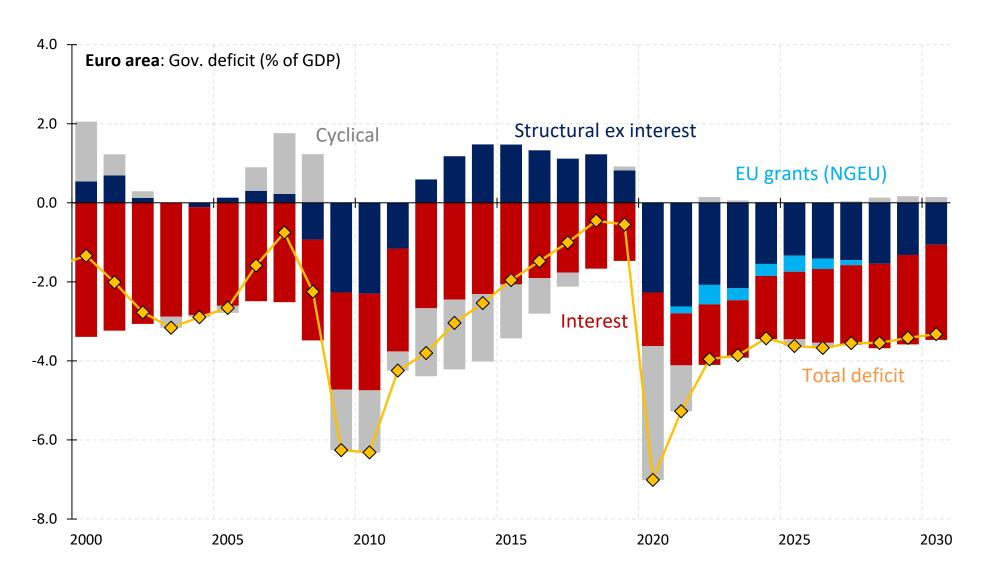
Source: IMF WEO as of April 2025, PIMCO projections. *Note*: We assume the government: (1) increases investment spending by 1% of GDP by 2028; (2) increases defence spending to 3.5% of GDP by 2028; and (3) tightens elsewhere by 0.3% of GDP annually. Refer to Appendix for additional forecast, outlook and risk information.

But don't confuse Germany with Europe: other euro area countries have limited space and will likely tighten...



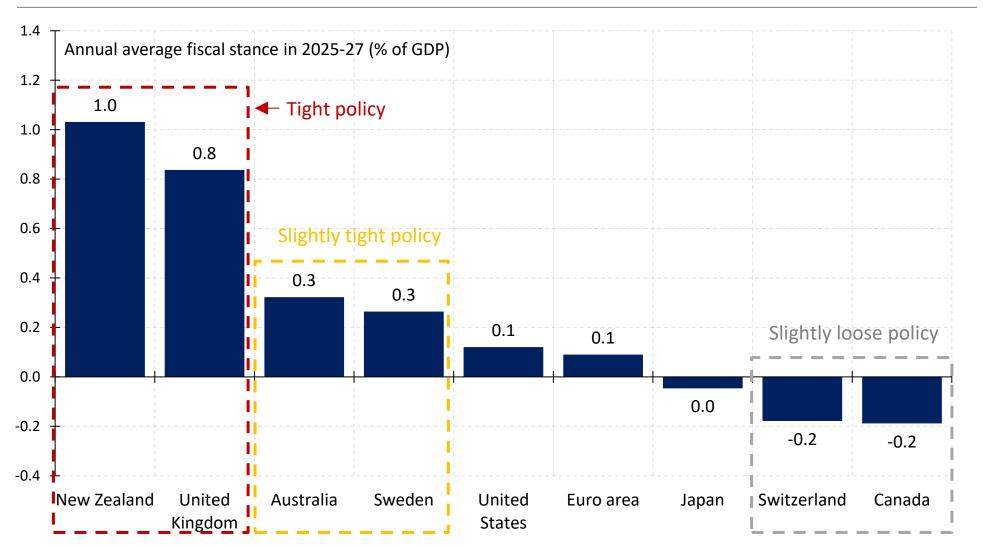
Source: IMF WEO as of April 2025, OBR (UK), PIMCO projections. Note: The structural fiscal deficit excludes automatic stabilizers. Refer to Appendix for additional forecast, outlook and risk information.

...leaving the euro area's fiscal stance broadly neutral, in part as EU pandemic grants expire



Source: IMF WEO as of April 2025, PIMCO projections. Refer to Appendix for additional forecast, outlook and risk information.

Overall, fiscal policy looks to be broadly neutral in most major regions, except the UK (tight) and Canada (loose)



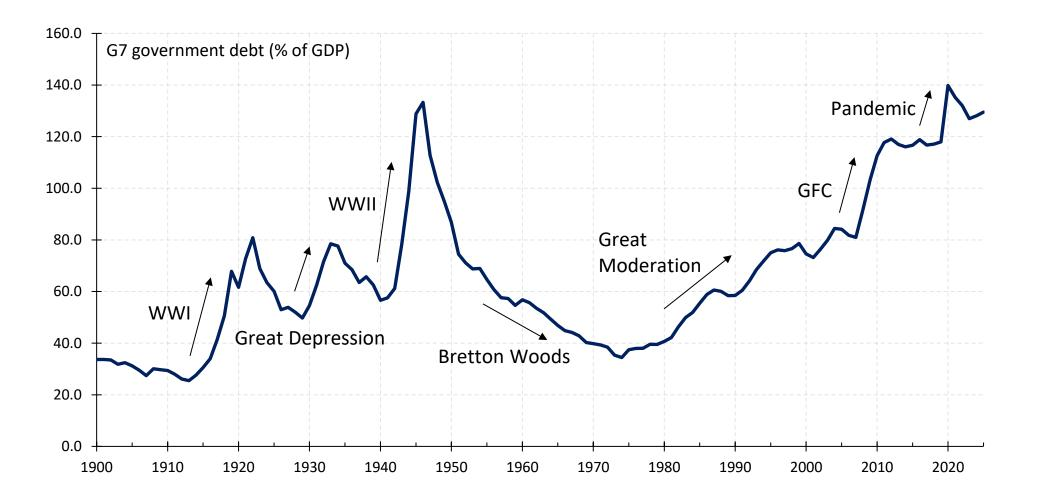
Source: IMF WEO as of April 2025, CBO as of March 2025, PIMCO forecasts. Refer to Appendix for additional forecast, outlook and risk information. Note: Countries are the nine largest DM currency blocs. The fiscal stance is calculated as the annual average change in the structural primary balance in 2025-27. IMF WEO projections for NZ, AU, UK, SE, JP, SW, and CAD (adjusted for Liberal Party election manifesto). PIMCO forecasts for EMU. CBO forecast for the US, adjusted for the extension of the 2017 Trump tax cuts.

Is government debt sustainable?



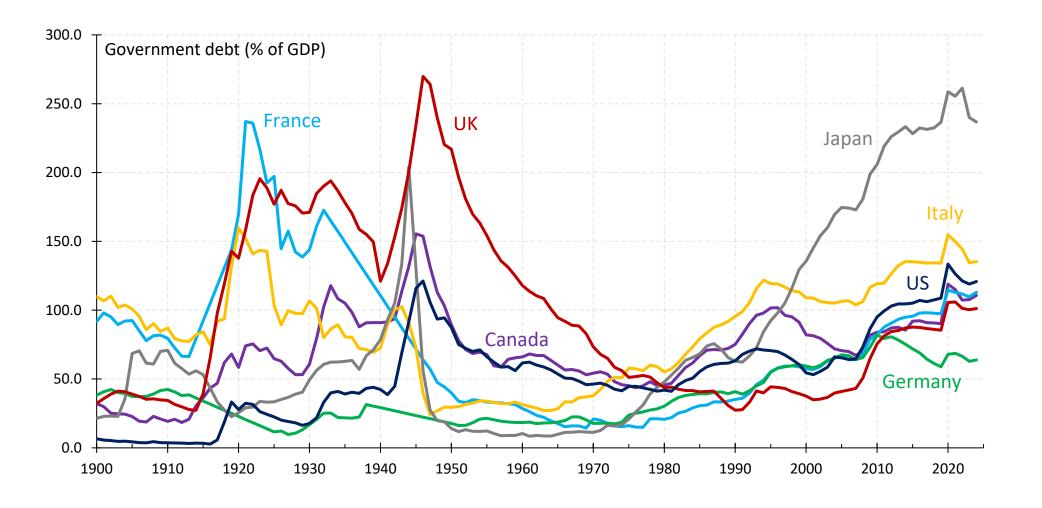
As of June 2025

Public debt levels are close to record highs...



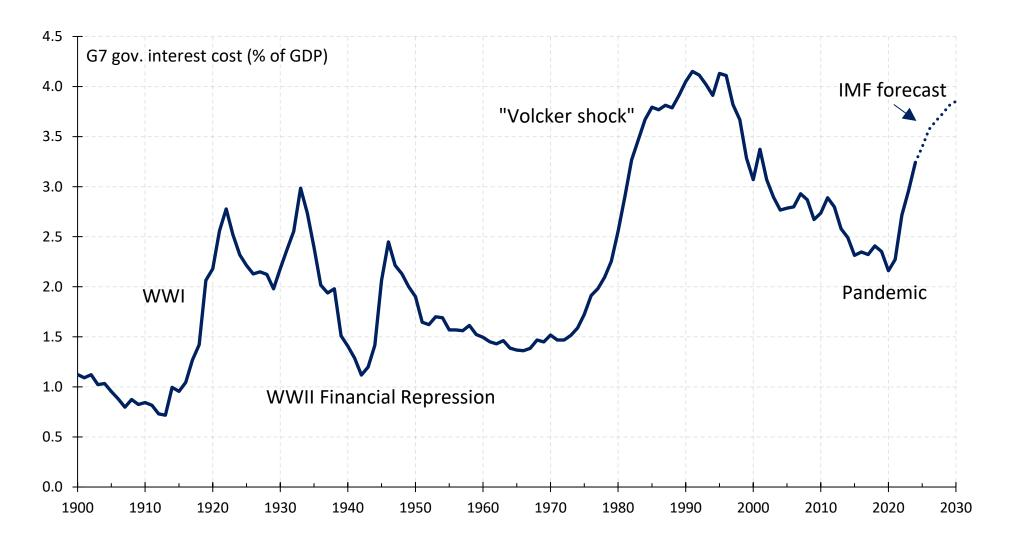
Source: IMF Public Finances in Modern History, JST macro-history database (GDP weights), IMF WEO as of April 2025, PIMCO calculations as of June 2025. Note: Chart plots debt-to-GDP across G7 countries, GDP-weighted. Last data point is 2025.

...but still way below the peak seen in many European countries last century



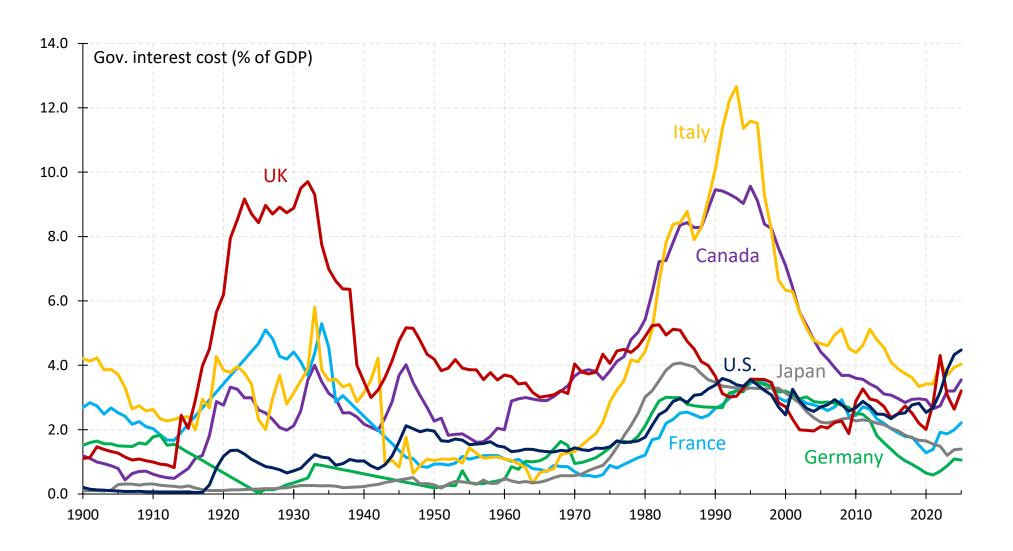
Source: IMF Public Finances in Moderns History, IMF WEO as of April 2025, PIMCO calculations as of June 2025. Note: Chart plots debt-to-GDP across G7 countries, Last data point is 2025.

Interest costs are rising but remain lower than in the 80s and 90s, for now



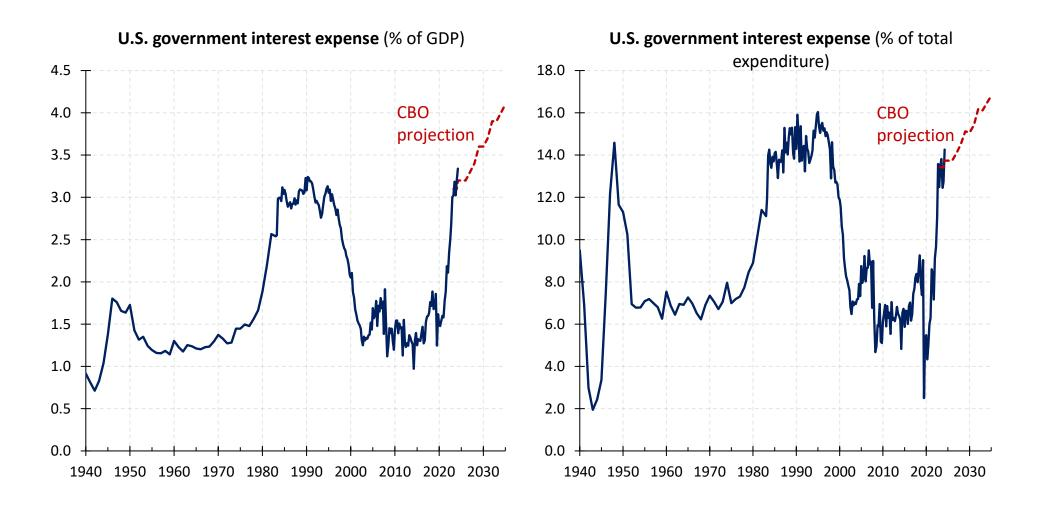
Source: IMF Public Finances in Modern History, JST macro-history database, IMF WEO (for 2024-30) as of April 2025, PIMCO calculations. Note: Chart plots government interest cost (% of GDP) across G7 countries, GDP-weighted. Last data point is 2024; dotted line show forecast based on IMF projections.

And some countries have dealt with a *much* higher interest burden in the past



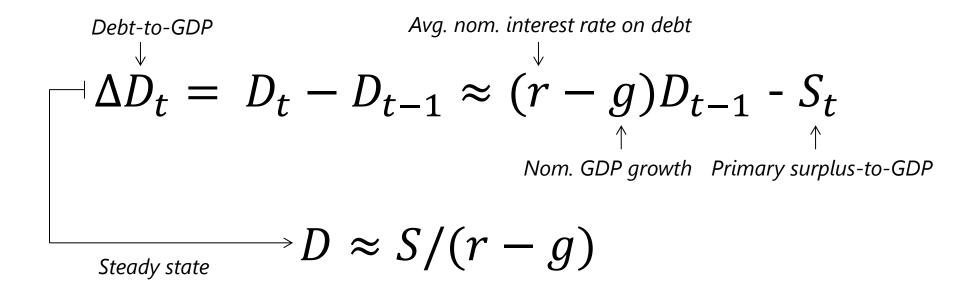
Source: IMF Public Finances in Modern History, IMF WEO (for 2024-25) as of April 2025, PIMCO calculations. Note: Chart plots government interest cost (% of GDP) across G7 countries. Last data point is 2025.

But in the US, the interest burden is rising sharply and is now close to a record high



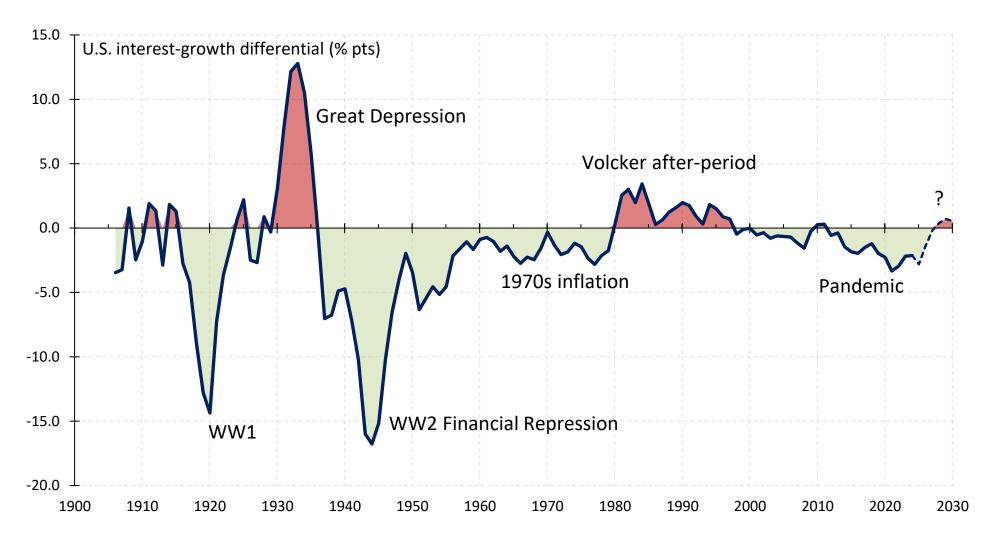
Source: US Treasury, CBO as of March 2025, PIMCO calculations as of June 2025. Note: Actual data (quarterly) up until 1Q25. Annual projections thereafter. Refer to Appendix for additional forecast, outlook and risk information.

Debt sustainability depends in large part on the interest-growth differential ("R-G")



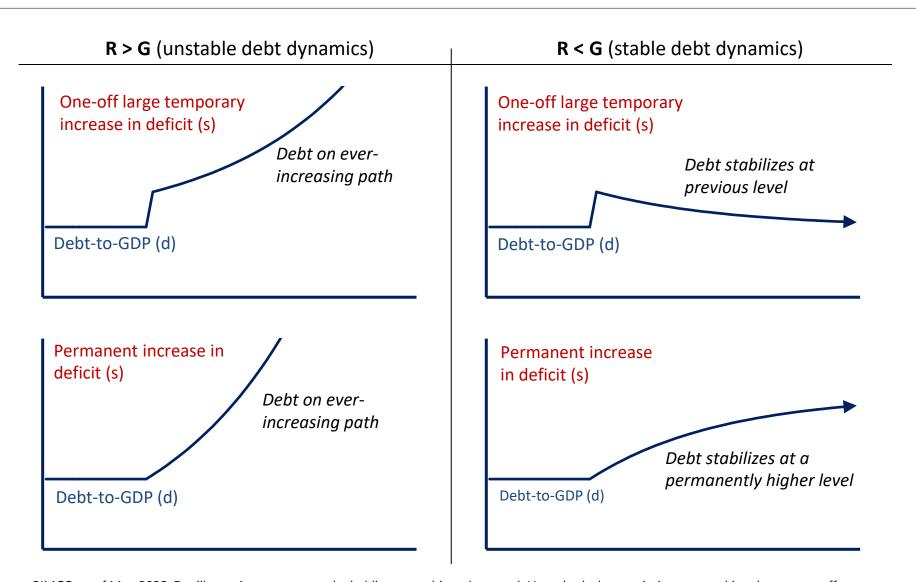
Source: PIMCO as of June 2025. For illustrative purposes only.

And interest rates ("R") may soon exceed GDP growth ("G") in the US, for the first time since the '90s



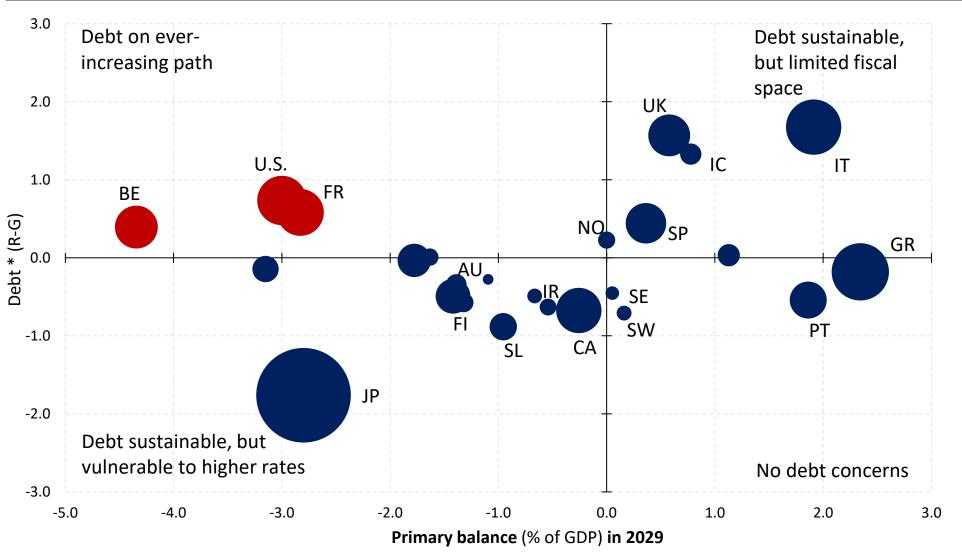
Source: BEA, Historical Statistics of the US, OECD as of April 2025, PIMCO calculations. *Note*: The line plots the difference between US 10y yield (%) and GDP growth (%, 5yma). The dotted line shows a projection in which 10y yield stays at the current level (4.3%) and GDP growth returns to trend (3.75% = 1.75% real + 2% inflation). Refer to Appendix for additional forecast, outlook and risk information.

In such a world ("R>G"), the cost of running deficits is much higher



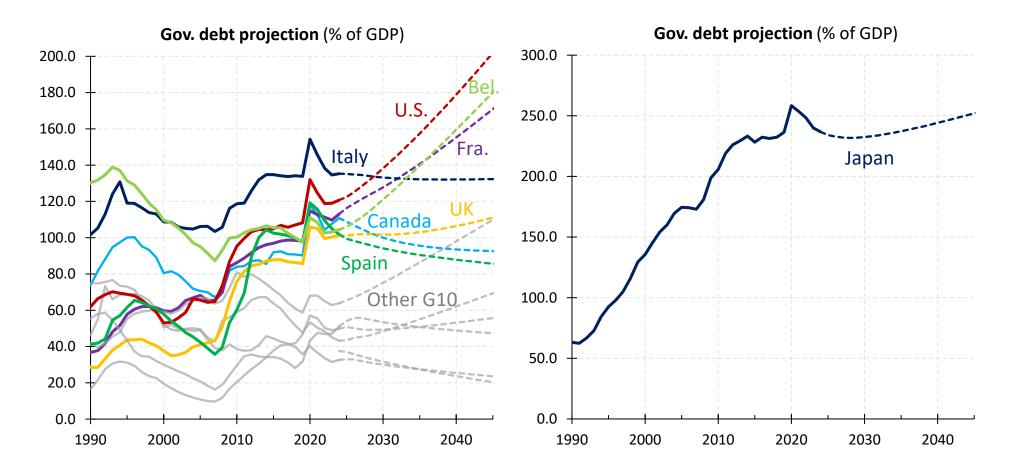
Source: PIMCO as of May 2025. For illustrative purposes only, holding everything else equal. Hypothetical scenario in top panel involves a one-off temporary increase in the deficit, which is not paid for by raising future primary surpluses.

Most government either borrow at low rates or (plan to) run primary surpluses. Not the US, France, and Belgium.



Source: PIMCO calculations, BBG, IMF WEO as of April 2025. Debt size corresponds to debt-to-GDP. X-axis is primary balance projection in 2029 by IMF WEO (PIMCO forecast for the US). Y-axis is debt times the difference between 10y interest rate (as of May 6) and trend nominal GDP growth (real potential GDP growth plus inflation at target).

Taken together: Debt is sustainable in most countries, but explosive in the US, France, and Belgium



Source: PIMCO calculations, BBG, IMF WEO as of May 2025. *Note*: The charts show a simple debt-to-GDP projection across G10 countries (+ Australia, New Zealand, Spain, Belgium). The projection assumes that the primary balance evolves as in IMF projection (up until 2029, after which it stays static), inflation is at target, real GDP growth at trend, and interest rates evolve along the forwards priced into financial markets (on May 6), assuming WAM of 7y across countries for simplicity. We adjust the IMF's forecast for the US to include the 2017 Trump tax cut extension. Refer to Appendix for additional forecast, outlook and risk information.

Taken together: Debt is sustainable in most countries, but explosive in the US, France, and Belgium

Low debt (<90%)		High debt (100<130%)			Very high debt (>130%)		
-	-	Decreasing	Vulnerable	Explosive	Decreasing	Vulnerable	Explosive
Australia	Netherl.	Canada	UK	US	Greece	Japan	-
Austria	N. Zeal.	Spain		France		Italy	
Denmark	Norway			Belgi.			
Finland	Portugal	!		!	!		
Germany	Slovakia						
Iceland	Slovenia						
Ireland	Sweden						
Latvia	Switzerl.						
Lithuania							

Note: PIMCO as of May 2025. For illustrative purposes only. The list includes all developed countries.

Secular outlook for US debt: Five scenarios



As of June 2025

Summary: Five scenarios for US debt over next five years

Debt higher

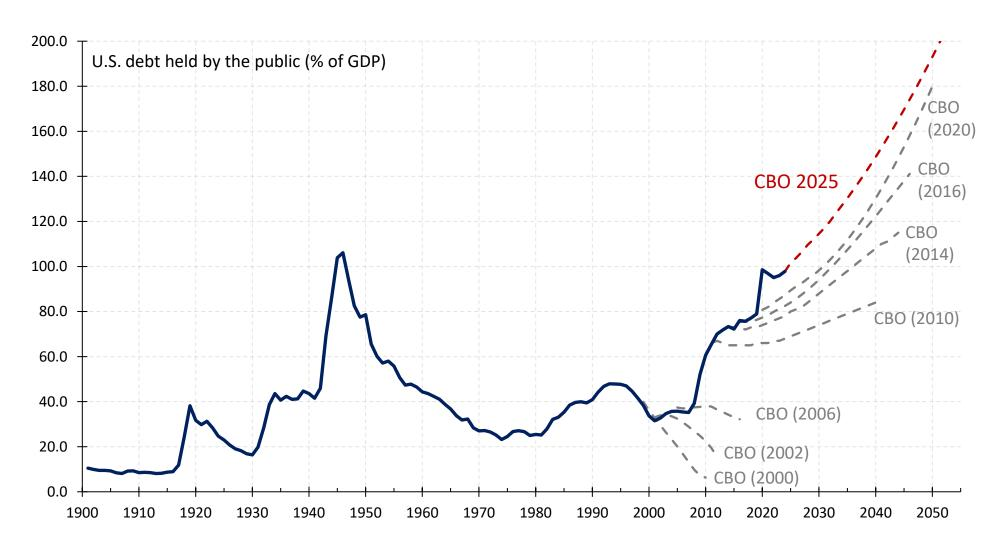
- **Scenario 1**: "<u>Status Quo</u>". Debt trends higher with no/modest (and orderly) rise in the term premium. Fiscal credibility is intact. *Example*: *US post-GFC*. <u>Very likely</u>
- Scenario 2: "<u>Crisis</u>". Debt trends higher with a sharp disorderly rise in the term premium. No fiscal credibility. Example: UK under Truss. <u>Unlikely, though a bit higher under Trump</u>

Debt stable/ falls

- Scenario 3: "<u>Fiscal consolidation</u>". Debt stabilizes because of fiscal tightening. Example: US mid-90s. <u>Unlikely near term; likely further out</u>
- **Scenario 4**: "Financial repression". Debt stabilizes because of high inflation + low interest rates. No monetary policy credibility. Example: Post-WW2. Unlikely
- **Scenario 5**: "<u>Growth revival</u>". Debt stabilizes because of rising real GDP growth. Example: Australia 1930s. **Unlikely**

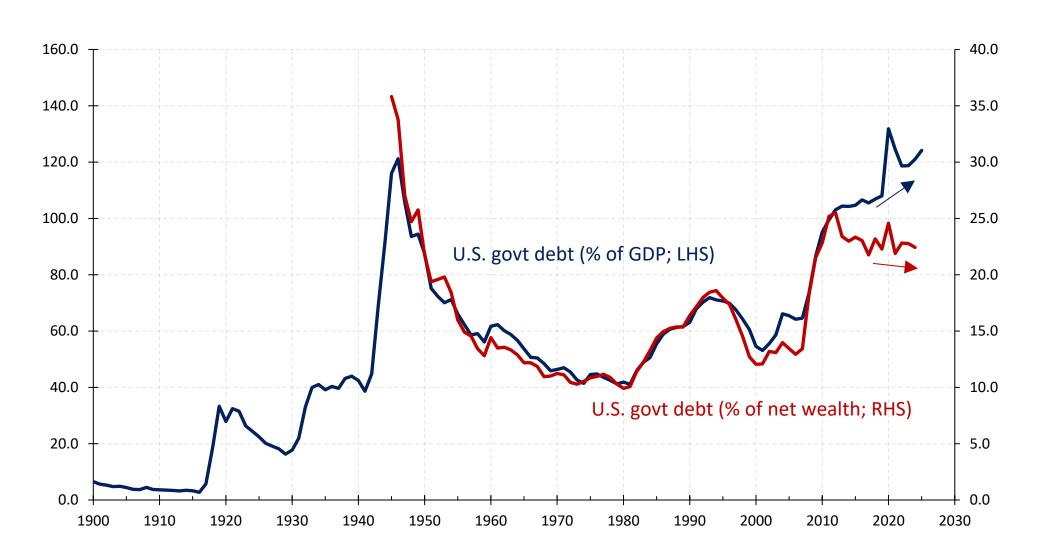
Source: PIMCO as of June 2025. Refer to Appendix for additional forecast, outlook and risk information.

The US debt has been "explosive" for over a decade, and the market has been largely undisturbed



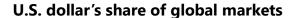
Source. CBO Long-Term Budget Outlook as of March 2025 adjusted for the extension of the 2017 Trump tax cuts, PIMCO calculations as of June 2025. Refer to Appendix for additional forecast, outlook and risk information. *Note*: Chart plots CBO projections of US debt at different times. US debt held by the public is smaller than total government debt.

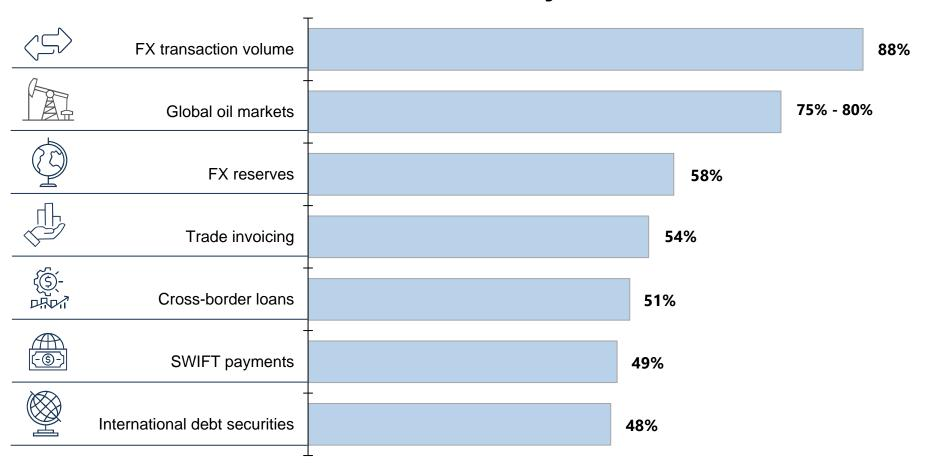
Plus: While US debt is rising relative to GDP, the picture is far less alarming relative to national wealth



Source: IMF Public Finances in Modern History, IMF WEO, Federal Reserve as of April 2025, PIMCO calculations. Last data point is 2024. Note: US net national wealth is the sum of non-financial assets of households, corporates, the government, plus net financial claims on the RoW.

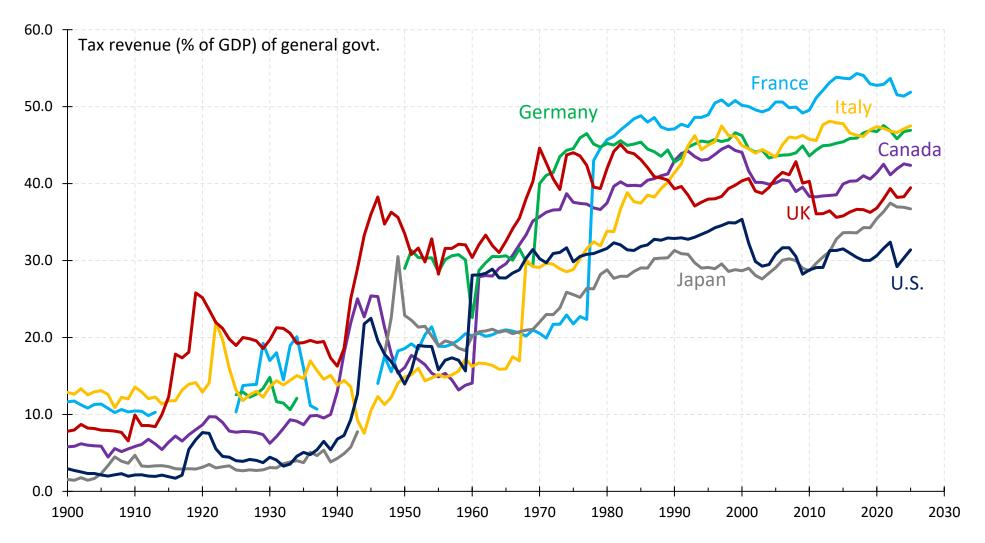
Trump raises risks, but the dollar is likely to stick around as the reserve currency for the foreseeable future





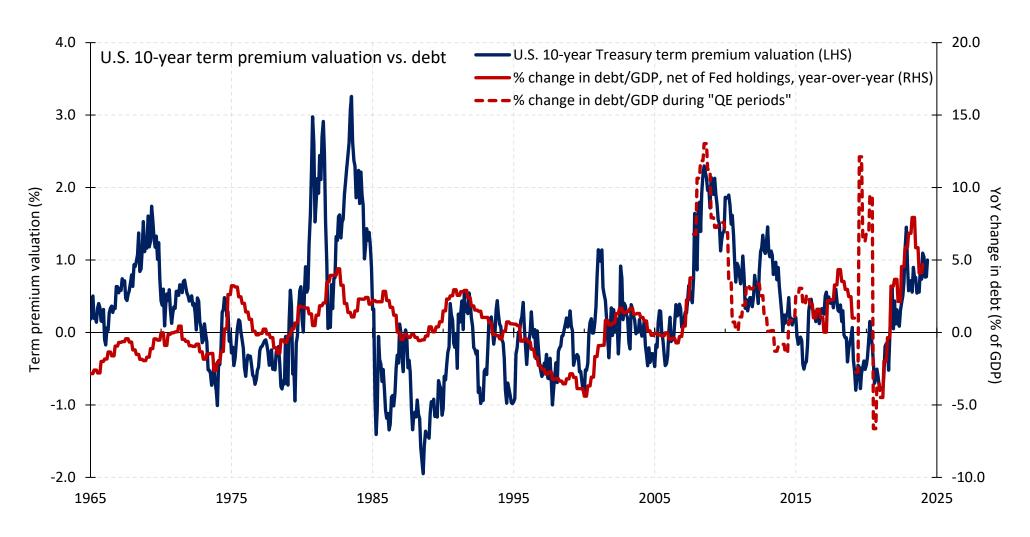
Source: In order from top to bottom, the source (and latest data in parentheses) is: BIS Triennial Central Bank Survey (2022); PIMCO estimate (2024); IMF's Currency Composition of Official Foreign Exchange Reserves (3Q24); BIS "Revisiting the international role of the US dollar" (2022); BIS Locational Banking Statistics (4Q24); Swift (Mar 2025); BIS Debt Securities Statistics (4Q24), as of December 2024

And fiscal credibility is high: Unlike in Europe, the US tax burden is far from facing "upper bound" constraints



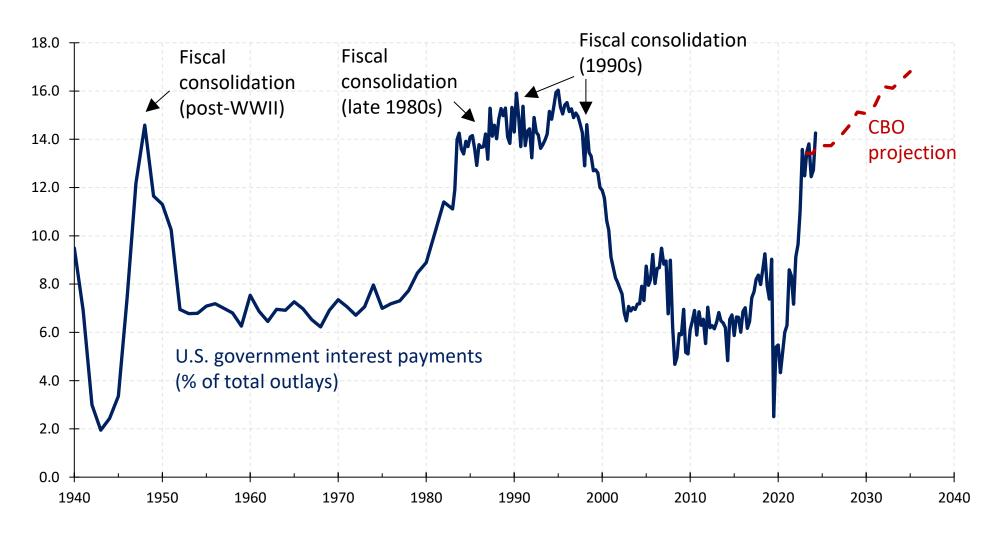
Source: IMF Public Finances in Modern History, IMF WEO (for 2024-25) as of April 2025, PIMCO calculations. Note: Chart plots government revenue (% of GDP) across G7 countries. Last data point is 2025.

Nonetheless, deficits tend to be (loosely) associated with the term premium



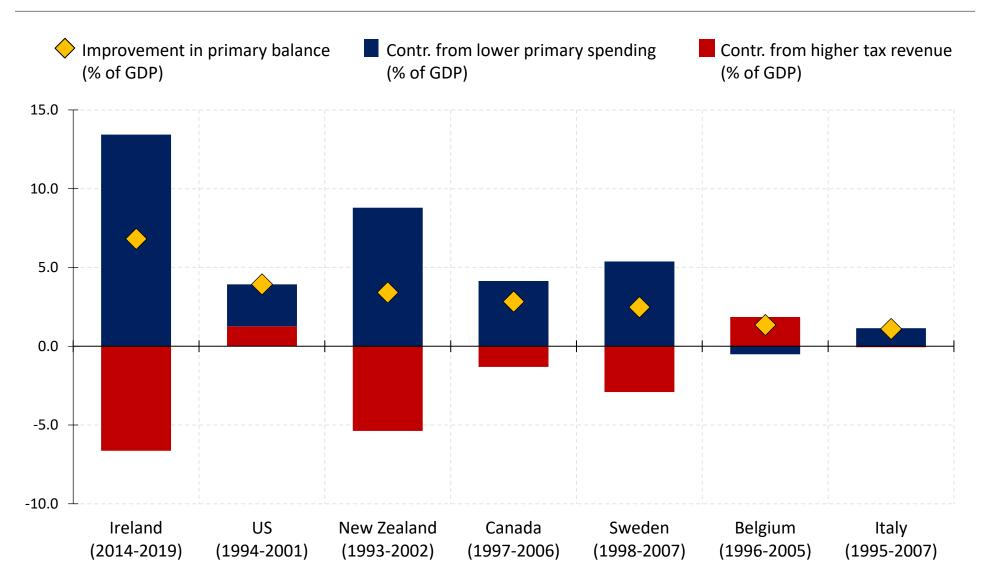
Source: PIMCO calculations as of June 2025. Note: U.S. 10-year term premium valuation equals the difference between the 10-year U.S. Treasury yield and its fair value. The fair value of the 10-year Treasury equals expected inflation [Bloomberg survey, converging to Fed target] + expected real rate [Taylor rule, converging to 1% r* over time] + fair term premium [Higher with higher bond-equity covariance]. Refer to Appendix for additional forecast, outlook, and risk information.

Rising interest payments may eventually prompt tighter fiscal policy, as seen before



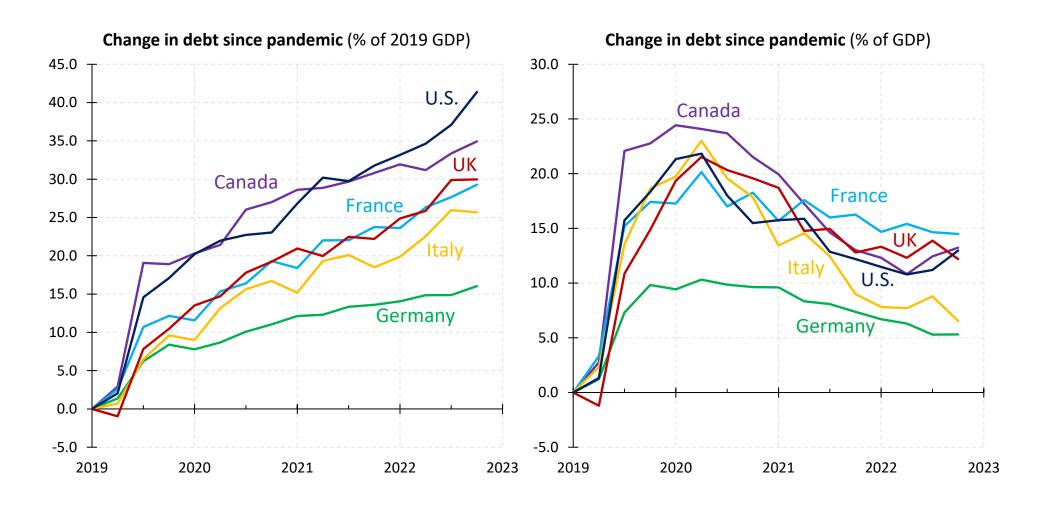
Source: US Treasury, CBO as of March 2025, PIMCO calculations as of June 2025. Note: Actual data (quarterly) up until 1Q25. Annual projections thereafter. Refer to Appendix for additional forecast, outlook and risk information.

US austerity in the '90s driven by lower spending and higher taxes. Other countries have focused on the former.



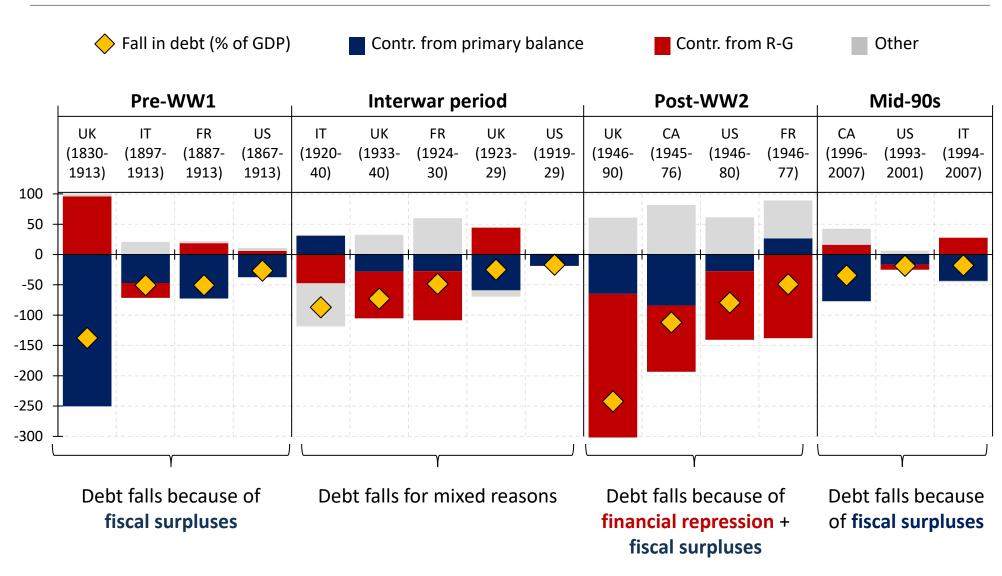
Source: IMF as of April 2025, PIMCO calculations. Chart plots recent episodes of large fiscal consolidations in DM. The change is defined as the average over the specified period relative to the 3y preceding average.

Surprise inflation can erode debt – think: the pandemic – but anticipated inflation cannot w/o financial repression



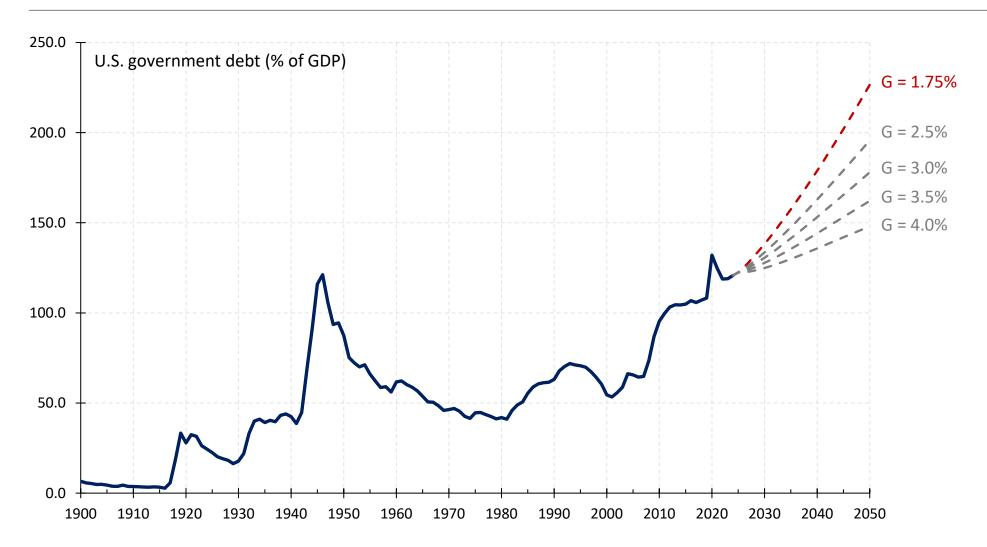
Source: OECD, as of April 2024, PIMCO calculations. Note: Chart plots change in public debt since 4Q19. Last data point is 3Q23. Debt is defined as securities plus loans.

Financial repression common in the 1950-80s – but even then, successful debt reductions involved budget cuts



Source: PIMCO calculations, IMF Public Finance in Modern History, JST macro-history database as of April 2025. Chart shows contributions to decline in debt-to-GDP across G7 countries, wherever data is available and for all episodes in which debt-GDP has fallen by >15% of GDP in the last 200 years.

Even for the AI optimists, higher real trend growth ("G") alone is unlikely to make debt sustainable



Source: PIMCO calculations, BBG, IMF WEO as of April 2025. Note: The charts show a simple debt-to-GDP projection for varying real trend GDP growth (G) holding everything else constant, including R. The projection assumes that the primary balance evolves in line with CBO forecast adjusted for the 2017 Trump tax cut extension (up until 2029, after which it stays static), inflation is at target, real GDP growth at trend, and interest rates evolve along the forwards priced into financial markets (on May 6). Refer to Appendix for additional forecast, outlook and risk information.

Disclosures

Past performance is not a guarantee or a reliable indicator of future results.

CREDIT QUALITY

The credit quality of a particular security or group of securities does not ensure the stability or safety of an overall portfolio. The quality ratings of individual issues/issuers are provided to indicate the credit-worthiness of such issues/issuer and generally range from AAA, Aaa, or AAA (highest) to D, C, or D (lowest) for S&P, Moody's, and Fitch respectively.

FORECAST

Forecasts, estimates and certain information contained herein are based upon proprietary research and should not be considered as investment advice or a recommendation of any particular security, strategy or investment product. There is no guarantee that results will be achieved.

HYPOTHETICAL ILLUSTRATION

Hypothetical illustrations have many inherent limitations, some of which are described below. No representation is being made that any account will or is likely to achieve results similar to those shown. In fact there are frequently sharp differences between hypothetical results and actual results subsequently achieved by any particular trading program.

One of the limitations of hypothetical results is that they are generally prepared with the benefit of hindsight. In additional, hypothetical scenarios do not involve financial risk, and no hypothetical illustration can completely account for the impact of financial risk in actual trading. For example, the ability to withstand losses or to adhere to a particular trading program in spite of trading losses are material points which can also adversely affect actual trading results. There are numerous other factors related to the markets in general or to the implementation if any specific trading program which cannot be fully accounted for in the preparation of a hypothetical illustration and all of which can adversely affect actual results.

INDEX

It is not possible to invest directly in an unmanaged index.

INVESTMENT STRATEGY

There is no guarantee that these investment strategies will work under all market conditions or are appropriate for all investors and each investor should evaluate their ability to invest long-term, especially during periods of downturn in the market.

Disclosures

OUTLOOK

Statements concerning financial market trends or portfolio strategies are based on current market conditions, which will fluctuate. There is no guarantee that these investment strategies will work under all market conditions or are appropriate for all investors and each investor should evaluate their ability to invest for the long term, especially during periods of downturn in the market. Outlook and strategies are subject to change without notice.

RISK

All investments contain risk and may lose value. Investing in the bond market is subject to risks, including market, interest rate, issuer, credit, inflation risk, and liquidity risk. The value of most bonds and bond strategies are impacted by changes in interest rates. Bonds and bond strategies with longer durations tend to be more sensitive and volatile than those with shorter durations; bond prices generally fall as interest rates rise, and low interest rate environments increase this risk. Reductions in bond counterparty capacity may contribute to decreased market liquidity and increased price volatility. Bond investments may be worth more or less than the original cost when redeemed. Income from municipal bonds for U.S. domiciled investors is exempt from federal income tax and may be subject to state and local taxes and at times the alternative minimum tax. High yield, lower-rated securities involve greater risk than higher-rated securities; portfolios that do not. Equities may decline in value due to both real and perceived general market, economic and industry conditions. Mortgage-and asset-backed securities may be sensitive to changes in interest rates, subject to early repayment risk, and their value may fluctuate in response to the market's perception of issuer creditworthiness; while generally supported by some form of government or private guarantee, there is no assurance that private guarantors will meet their obligations. Investing in foreign-denominated and/or -domiciled securities may involve heightened risk due to currency fluctuations, and economic and political risks, which may be enhanced in emerging markets. The value of real estate and portfolios that invest in real estate may fluctuate due to: losses from casualty or condemnation, changes in local and general economic conditions, supply and demand, interest rates, property tax rates, regulatory limitations on rents, zoning laws, and operating expenses. Bank loans are often less liquid than other types of debt instruments and general marke

VALUATION

The terms "cheap" and "rich" as used herein generally refer to a security or asset class that is deemed to be substantially under- or overpriced compared to both its historical average as well as to the investment manager's future expectations. There is no guarantee of future results or that a security's valuation will ensure a profit or protect against a loss.

Disclosures

This material contains the current opinions of the manager and such opinions are subject to change without notice. This material is distributed for informational purposes only and should not be considered as investment advice or a recommendation of any particular security, strategy or investment product. Information contained herein has been obtained from sources believed to be reliable, but not guaranteed.

PIMCO as a general matter provides services to qualified institutions, financial intermediaries and institutions, financial investors should contact their own financial professional to determine the most appropriate investment options for their financial situation. This is not an offer to any person in any jurisdiction where unlawful or unauthorized. I Pacific Investment Management Company LLC. 650 Newport Center Drive. Newport Beach. CA 92660 is regulated by the United States Securities and Exchange Commission. IPIMCO Europe Ltd (Company No. 2604517, 11 Baker Street, London W1U 3AH, United Kingdom) is authorised and regulated by the Financial Conduct Authority (FCA) (12 Endeavour Square. London E20 1JN) in the UK. The services provided by PIMCO Europe Ltd are not available to retail investors, who should not rely on this communication but contact their financial adviser. Since PIMCO Europe Ltd are not available to retail investors, who should not rely on this communication but contact their financial adviser. Since PIMCO Europe Ltd are not available to retail investors, who should not rely on this communication but contact their financial adviser. Since PIMCO Europe Ltd are not available to retail investors. provided exclusively to professional clients, the appropriateness of such is always affirmed. PIMCO Europe GmbH (Company No. 192083, Seidlstr. 24-24a, 80335 Munich, Germany) is authorized and regulated by the German Federal Financial Supervisory Authority (BaFin) (Marie- Curie-Str. 24-28, 60439 Frankfurt am Main) in Germany in accordance with Section 15 of the German Securities Institutions Act (WolG). PIMCO Europe GmbH Italian Branch (Company No. 10005170963. Via Turati nn. 25/27 (angolo via Cavalieri n. 4) 20121 Milano, Italy), PIMCO Europe GmbH Irish Branch (Company No. 909462, 57B Harcourt Street Dublin D02 F721, Ireland), PIMCO Europe GmbH UK Branch (Company No. 909462, 57B Harcourt Street Dublin D02 F721, Ireland), PIMCO Europe GmbH UK Branch (Company No. 909462, 57B Harcourt Street Dublin D02 F721, Ireland), PIMCO Europe GmbH UK Branch (Company No. 909462, 57B Harcourt Street Dublin D02 F721, Ireland), PIMCO Europe GmbH UK Branch (Company No. 909462, 57B Harcourt Street Dublin D02 F721, Ireland), PIMCO Europe GmbH UK Branch (Company No. 909462, 57B Harcourt Street Dublin D02 F721, Ireland), PIMCO Europe GmbH UK Branch (Company No. 909462, 57B Harcourt Street Dublin D02 F721, Ireland), PIMCO Europe GmbH UK Branch (Company No. 909462, 57B Harcourt Street Dublin D02 F721, Ireland), PIMCO Europe GmbH UK Branch (Company No. 909462, 57B Harcourt Street Dublin D02 F721, Ireland), PIMCO Europe GmbH Irish Branch (Company No. 909462, 57B Harcourt Street Dublin D02 F721, Ireland), PIMCO Europe GmbH Irish Branch (Company No. 909462, 57B Harcourt Street D02 F721, Ireland), PIMCO Europe GmbH Irish Branch (Company No. 909462, 57B Harcourt Street D02 F721, Ireland), PIMCO Europe GmbH Irish Branch (Company No. 909462, 57B Harcourt Street D02 F721, Ireland), PIMCO Europe GmbH Irish Branch (Company No. 909462, 57B Harcourt Street D02 F721, Ireland), PIMCO Europe GmbH Irish Branch (Company No. 909462, 57B Harcourt Street D02 F721, Ireland), PIMCO Europe GmbH Irish Branch (Company No. 909462, 57B Harcourt Street D02 F721, Ireland), PIMCO Europe GmbH Irish Branch (Company No. 909462, 57B Harcourt Street D02 F721, Ireland), PIMCO Europe GmbH Irish Branch (Company No. 909462, 57B Harcourt Street D02 F721, Ireland), PIMCO Europe GmbH Irish Branch (Company No. 909462, 57B Harcourt Street D02 F721, Ireland), PIMCO Europe GmbH Irish Branch (Company No. 909462, 57B Harcourt Street D02 F721, Ireland), PIMCO Europe GmbH Irish Branch (Company No. 909462, 57B Harcourt Street D02 F721, Ireland 11 Baker Street, London W1U 3AH, UK), PIMCO Europe GmbH Spanish Branch (N.I.F. W2765338E, Paseo de la Castellana 43, Oficina 05-111, 28046 Madrid, Spain), PIMCO Europe GmbH French Branch (Company No. 918745621 R.C.S. Paris, 50-52 Boulevard Haussmann, 75009 Paris, France) and PIMCO Europe GmbH (DIFC Branch) (Company No. 9613, Unit GD-GB-00-15-BC-05-0, Level 15, Gate Building, Dubai International Financial Centre, United Arab Emirates) are additionally supervised by: (1) Italian Branch: the Commissione Nazionale per le Società e la Borsa (CONSOB) (Giovanni Battista Martini, 3 - 00198 Rome) in accordance with Article 27 of the Italian Consolidated Financial Act; (2) Irish Branch: the Central Bank of Ireland (New Wapping Street, North Wall Quay, Dublin 1 D01 F7X3) in accordance with Regulation 43 of the European Union (Markets in Financial Instruments) Regulations 2017, as amended; (3) UK Branch: the Financial Conduct Authority (FCA) (12 Endeavour Square, London E20 1JN); (4) Spanish Branch: the Comisión Nacional del Mercado de Valores (CNMV) (Edison, 4, 28006 Madrid) in accordance with obligations stipulated in articles 168 and 203 to 224, as well as obligations contained in Tile V. Section I of the Law on the Securities Market (LSM) and in articles 111, 114 and 117 of Royal Decree 217/2008, respectively, (5) French Branch: ACPR/Banque de France (4 Place de Budapest. CS 92459, 75436 Paris Cedex 09) in accordance with Art. 35 of Directive 2014/65/EU on markets in financial instruments and under the surveillance of ACPR and AMF and (6) DIFC Branch: Regulated by the Dubai Financial Services Authority ("DFSA") (Level 13. West Wing. The Gate, DIFC) in accordance with Art. 48 of the Regulatory Law 2004. The services provided by PIMCO Europe GmbH are available only to professional clients as defined in Section 67 para. 2 German Securities Trading Act (WbHG). They are not available to individual investors, who should not rely on this communication. According to Art, 56 of Regulation (EU) 565/2017, an investment company is entitled to assume that professional clients possess the necessary knowledge and experience to understand the risks associated with the relevant investment services or transactions. Since PIMCO Europe GMBH services and products are provided exclusively to professional clients. the appropriateness of such is always affirmed. PIMCO (Schweiz) GmbH (registered in Switzerland, Company No. CH-020.4.038.582-2, Brandschenkestrasse 41 Zurich 8002, Switzerland). According to the Swiss Collective Investment Schemes Act of 23 June 2006 ("CISA"), an investment company is entitled to assume that professional clients possess the necessary knowledge and experience to understand the risks associated with the relevant investment services or transactions. Since PIMCO (Schweiz) GmbH services and products are provided exclusively to professional clients, the appropriateness of such is always affirmed. The services provided by PIMCO (Schweiz) GmbH are not available to retail investors, who should not rely on this communication but contact their financial adviser. PIMCO Asia Pte Ltd (8 Marina View, #30-01, Asia Square Tower 1, Singapore 018960, Registration No. 199804652K) is regulated by the Monetary Authority of Singapore as a holder of a capital markets services licence and an exempt financial adviser. The asset management services and investment products are not available to persons where provision of such services and products is unauthorised. PIMCO Asia Limited (Suite 2201, 22nd Floor, Two International Finance Centre, No. 8 Finance Street, Central, Hong Kong) is licensed by the Securities and Futures Commission for Types 1, 4 and 9 regulated activities under the Securities and Futures Ordinance. PIMCO Asia Limited is registered as a cross-border discretionary investment manager with the Financial Supervisory Commission of Korea (Registration No. 08-02-307). The asset management services and investment products are not available to persons where provision of such services and products is unauthorised. | PIMCO Investment Management (Shanghai) Limited. Office address: Suite 7204, Shanghai Tower, 479 Lujiazui Ring Road, Pudong, Shanghai 200120, China (Unified social credit code: 91310115MAIK41MU72) is registered with Asset Management Association of China as Private Fund Manager (Registration No. P1071502, Type: Other), I PIMCO Australia Ptv Ltd ABN 54 084 280 508, AFSL 246862. This publication has been prepared without taking into account the objectives, financial situation or needs of investors. Before making an investment decision, investors should obtain professional advice and consider whether the information contained herein is appropriate having regard to their objectives, financial situation and needs. To the extent it involves Pacific Investment Management Co LLC (PIMCO LLC) providing financial services to wholesale clients. PIMCO LLC is exempt from the requirement to hold an Australian financial services licence in respect of financial services provided to wholesale clients in Australia. PIMCO LLC is regulated by the Securities and Exchange Commission under US laws, which differ from Australian laws. | PIMCO Japan Ltd, Financial Instruments Business Registration Number is Director of Kanto Local Finance Bureau (Financial Instruments Firm) No. 382. PIMCO Japan Ltd is a member of Japan Investment Advisers Association. The Investment Trusts Association, Japan and Type II Financial Instruments Firms Association. All investments contain risk. There is no quarantee that the principal amount of the investment will be preserved, or that a certain return will be realized; the investment could suffer a loss. All profits and losses incur to the investor. The amounts, maximum amounts and calculation methodologies of each type of fee and expense and their total amounts will vary depending on the investment strategy, the status of investment performance, period of management and outstanding balance of assets and thus such fees and expenses cannot be set forth herein. | PIMCO Taiwan Limited is an independently operated and managed company. The reference number of business license of the company approved by the competent authority is (112) Jin Guan Tou Gu Xin Zi No. 015. The registered address of the company is 40F., No.68. Sec. 5. Zhonoxiao East Rd., Xinyi District, Taipei City 110, Taiwan (R.O.C.), and the telephone number is +886 2 8729-5500, I PIMCO Canada Corp. (199 Bay Street, Suite 2050, Commerce Court Station, P.O. Box 363, Toronto, ON, M5L 1G2) services and products may only be available in certain provinces or territories of Canada and only through dealers authorized for that purpose. | Note to Readers in Colombia: This document is provided through the representative office of Pacific Investment Management Company LLC located at Carrera 7 No. 71-52 TB Piso 9, Bogota D.C. (Promoción y oferta de los negocios y servicios del mercado de valores por parte de Pacific Investment Management Company LLC, representada en Colombia.), Note to Readers in Brazil: PIMCO Latin America Administradora de Carteiras Ltda.Av. Brg. Faria Lima. 3477 Itaim Bibi. São Paulo - SP 04538-132 Brazil. Note to Readers in Argentina: This document may be provided through the representative office of PIMCO Global Advisors LLC AVENIDA CORRIENTES, 299. Buenos Aires, Argentina, I No part of this publication may be reproduced in any form, or referred to in any other publication, without express written permission. PIMCO is a trademark of Allianz Asset Management of America LLC in the United States and throughout the world. ©2025. PIMCO.

CMR2025-0612-4582021