PIMCO





EXECUTIVE SUMMARY

- Peak fiscal policy support, and therefore peak real GDP growth, was likely realized in 2021, and the global
 economy now appears to be rapidly progressing toward late-cycle dynamics. Monetary policy in most
 regions has shifted course toward normalization.
- Frictions in both goods and labor markets have spurred inflation. Our base case has global inflation
 peaking by the first quarter and then moderating closer to central bank targets by the end of 2022, and
 we are closely monitoring upside risks to that view.
- Risk premiums and yields don't reflect potential downside scenarios, in our view, which warrants caution and a rigorous approach to portfolio construction.
- We generally favor a duration underweight relative to the benchmark, and look to position portfolios for a steeper yield curve. Given the likelihood for higher volatility, we anticipate active duration management to potentially be a more significant source of alpha than in the past.
- We seek credit exposure from diversified sources, including non-agency U.S. mortgages, select COVID-19
 recovery themes, and single-name opportunities. We have a constructive view on global equities, but are
 preparing for late-cycle dynamics, with greater focus on security selection.

WRITTEN BY:

Economist

Tiffany WildingExecutive Vice President

Tony CrescenziPortfolio Manager
Market Strategist

Andrew BallsChief Investment Officer
Global Fixed Income

Uncertainty has become an ongoing theme in markets, economies, and communities everywhere, and in this environment, PIMCO investment professionals gathered – virtually, once again – for our recent Cyclical Forum. We debated key trends across global economies, policies, and investment sectors, in discussions that ultimately inform our outlook for the coming year along with high-level portfolio strategy (for more details on our forum process, please watch this <u>behind-thescenes video</u>).

ECONOMIC OUTLOOK: MORE VOLATILITY, MORE UNCERTAINTY

Over the secular horizon, we expect a more uncertain and volatile macro environment with economic cycles becoming shorter in duration, larger in amplitude, and more divergent across countries (for details, see PIMCO's Secular Outlook, "Age of Transformation"). These secular themes appear to be playing out over the cyclical horizon as well: Much of the global economy has transitioned quickly from an early cycle recovery to a mid-cycle expansion, necessitating a faster policy shift from the extraordinarily easy conditions that prevailed in 2020 and 2021, in our view.



Further complicating matters, the speed of the recovery coupled with the volatile path of the virus have also contributed to more significant frictions in both goods and labor markets that have elevated inflation. The timing and extent to which these issues resolve and inflation moderates is highly uncertain, raising the risk of an unwanted jump in longer-term inflation expectations – an outcome that we expect central banks will want to avoid or mitigate. Overall, we believe this more uncertain, more volatile macroeconomic environment is evidence that the last several decades of subpar growth and below-target inflation are firmly behind us, and what lies ahead are more volatile and uncertain paths that vary across regions and sectors.

THE ROAD TO RECOVERY IS PAVED WITH STONES

Since we last shared our *Cyclical Outlook* in June ("Inflation_Inflection"), the robust global recovery has continued, although unevenly across regions and sectors. Overall, government policies to support demand amid one of the largest economic contractions in modern history produced one of the fastest recoveries. Developed market output fully recovered to its prepandemic peak in the third quarter of 2021, and at a 5% (annual average) projected 2021 growth rate, was on track to expand at the fastest pace in over three decades. (Growth and output data are according to Haver Analytics.)

Nevertheless, with the largest economic effects of the pandemic likely in the rearview mirror, peak policy support, and therefore peak real GDP growth, was also likely realized in 2021. In the U.S., Canada, and the U.K., employment and wage subsidy programs implemented during the pandemic to support household incomes and consumer spending expired in the third quarter after becoming less generous throughout the year, while similar programs across European countries expired at year-end.

In China, the tighter credit conditions that have persisted until very recently and the regulatory policies implemented as a result of the government's common prosperity initiative have slowed growth.

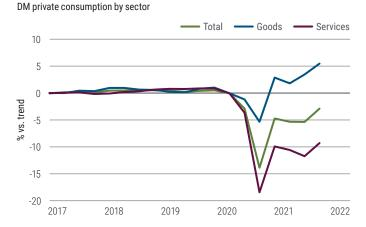
Monetary policy in most regions has also shifted course from the ultra-accommodative stance necessitated by the pandemic to a path toward normalization. The Bank of England

(BOE) and Bank of Canada (BOC) have fully wound down their government bond purchase programs, while the U.S. Federal Reserve is now likely to do so by March 2022. Furthermore, the BOE raised its policy rate in December 2021, and many other developed market central banks, with the exception of the European Central Bank (ECB) and Bank of Japan (BOJ), have signaled impending rate hikes.

Still, while the global growth outcomes observed over the last six months have been more or less in line with the outlook that we laid out in June, three important developments have caused us to revise various aspects of our 2022 outlook:

First, the delta variant of **COVID-19** left a larger-than-expected, albeit still likely temporary, mark on both developed and emerging market economies. Although higher vaccination levels seemed to have helped limit new global cases, more severe outbreaks in emerging markets (EM) disrupted production, lengthened delivery lead times, and hindered global supply chains. For example, production disruptions in Malaysia and China had a notable impact on finished goods inventories in the motor vehicle, home goods, and construction industries. Across major markets, the delta variant outbreak also delayed the services recovery, and stalled the expected substitution away from goods spending and back toward services (after the pandemic fueled elevated consumer demand for durable goods, in particular) – see Figure 1.

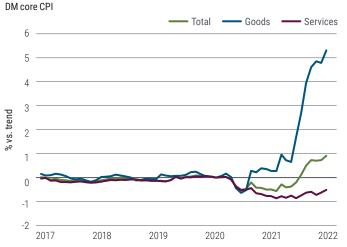
Figure : Goods consumption in developed markets still above pre-pandemic levels as services consumption lags



Source: Haver Analytics as of 2Q 2021 DM includes Europe, U.S., Japan, UK and Canada.

Second, **inflation** turned out to be more persistent and broader-based across regions (see Figure 2). Robust global goods demand, amid fresh production disruptions and tighter environmental regulations, contributed to price increases across various consumer retail categories, including energy. Meanwhile, strong housing price appreciation either directly (though higher replacement costs) or indirectly (through the knock-on effects to rents) lifted core services inflation in most regions.

Figure 2: Core goods inflation is significantly higher than pre-pandemic across developed markets



Source: Haver Analytics as of October 2021 DM includes Europe, U.S., Japan, UK and Canada.

Third, **central banks** reacted to these developments either by bringing forward plans to tighten monetary policy, in the case of most developed market (DM) central banks as mentioned above, or hiking more aggressively in the case of various EM countries, including Brazil.

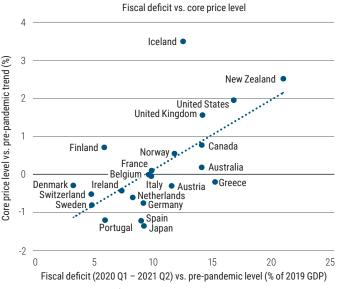
2022 OUTLOOK: THE 'GOLDILOCKS' SCENARIO

Due to the combination of these factors, we are lowering our 2022 real GDP forecasts across regions. We now expect DM GDP growth to decelerate from a 5.0% annual average pace in 2021 to 4.0% in 2022 (versus 4.3% previously). Rolling global outbreaks of the delta variant in the second half of 2021 constrained output across various economies and will likely weigh on the projected annual average growth rates for 2022. However, the output effects appeared largely temporary. Indeed,

high frequency indicators suggest that growth reaccelerated in the fourth quarter in the U.S. and Japan – and in China, after a temporary setback, in the third quarter. Europe, which suffered the economic effects of another outbreak in the fourth quarter, is expected to reaccelerate in early 2022.

We are also raising our inflation forecasts across regions. We still expect DM inflation to eventually moderate back toward the respective central bank targets by the end of 2022, but only after peaking at 5.1% in 4Q 2021. In the U.S., core CPI (Consumer Price Index) inflation is likely to peak around 6.0% year-over-year in 1Q 2022 before moderating back to 2.5-3.0% by year-end. Fiscal stimulus boosted inflation to varying degrees across regions (see Figure 3); however, tightening product market supply constraints coupled with a relative price adjustment between goods and services are also seemingly having an impact. Nevertheless, we continue to expect all of these factors to fade as economies continue to recover from the pandemic and the large fiscal outlays of 2020 and 2021 aren't repeated.

Figure 3: Fiscal spending contributed to inflation across several major economies



Source: Haver Analytics as of 2Q 2021

Finally, as a result of the magnitude and the persistence of the recent inflation overshoot, we also now expect an earlier start of DM central bank rate hiking cycles and raised our expectations for the likely level of terminal rates in many EM economies.

In DM, rate hikes are still expected to be gradual by historical standards, but we believe elevated inflation coupled with the swift recovery in labor markets has sharpened central banks' focus on returning policy to neutral. There is a good deal of uncertainty around what level of the policy rate is consistent with neutral; however, in our *Secular Outlook*, "Age of Transformation" (October 2021), we argued that central bank terminal rates are likely to be lower this cycle relative to the last as a result of generally higher debt levels and central bank efforts to reduce their balance sheets. As a result, central banks can still be relatively gradual in their pursuit of normal policy, in our view.

More rate hikes are expected amid inflationary pressures, but timing will likely vary across regions

In DM economies, following the BOE rate hike in December, we expect the BOC will be next to hike rates in the first quarter of 2022. The Federal Reserve is now likely to wind down its asset purchases by March, start hiking rates soon after, and begin to wind down its balance sheet in 2H2022. The Reserve Bank of Australia (RBA) is also likely to hike rates in 2022, generally following the path of the Fed.

Turning to EM, we expect most central banks to continue hiking in 2022 after having already materially tightened policy to ward off inflationary pressures in 2021. Still, while inflation is likely to moderate in 2022 across EM, it's unlikely to reach central bank targets over the cyclical horizon, in our view.

RISKS TO THE OUTLOOK HAVE GROWN MORE ACUTE

Overall, these adjustments don't change the broad contours of our 2022 outlook: above-trend (albeit slowing) growth and moderating inflation prompting a still gradual tightening in DM monetary conditions. Nevertheless, we see three important risks to our base case, which create a generally more uncertain environment for investors:

Risk scenario #1: Inflation remains persistently elevated.

Maybe 1) supply constraints don't ease (or become worse due to additional COVID outbreaks), 2) the recently strong productivity growth trends (at least in the U.S.) sputter out, or 3) the incremental labor supply gains resulting from a recovery in prime-age participation and/or immigration don't materialize. Or alternatively, it's possible that inflation expectations rise as a result of the already elevated inflation prints, prompting stronger wage bargaining, which itself feeds into more persistent inflation.

Risk scenario #2: Variants drive surges in COVID, which restrict activity. The recent surge in COVID-19 cases related to the more contagious omicron variant is a clear reminder of the uncertainty surrounding the path of the virus, and therefore the risks to our baseline outlook. For now, we expect the recent spike in cases to only temporarily moderate developed market growth rates in 1Q, followed by a solid reacceleration in 2Q and beyond. Nevertheless, we are mindful that waves of new infections could further strain resources and fuel behavioral shifts in consumers and businesses that reduce activity and spur more inflationary pressures.

Risk scenario #3: Financial conditions tighten more abruptly than expected. After a period of very easy monetary policy, a more dramatic shift in financial conditions could ensue. So far, we believe DM central banks have done a good job of preparing markets for earlier tightening, but markets are still priced for a relatively gradual path to historically low terminal rates. Over the next several months — a period when U.S. inflation is likely to remain elevated before moderating later in 2022 — financial conditions in the U.S. in particular could tighten more abruptly as markets price in the risk of a more aggressive Fed tightening cycle.

Investment implications of a fast-moving cycle

You can see from our economic outlook that multiple issues have the potential to influence the investment outlook, in particular the speed, depth, and evolution of the nascent efforts by central banks to reduce their extraordinary monetary accommodation.

We plan to focus on the volatility that can result from the rapid pace at which the economic cycle is moving toward late-cycle dynamics, a time when, like today, inflation tends to quicken and may prompt a tightening in monetary policy, unnerving many investors.

Markets nonetheless appear priced for a blue sky scenario where central banks achieve the elusive soft landing without any meaningful amount of rate hikes. Yet, history reminds us that sometimes "stuff happens" when monetary policy pivots.

Risk premiums and yields don't reflect potential downside scenarios, in our view, which warrants caution and a rigorous approach to portfolio construction.

We take a long-term investment approach while watching for potential short-term overreactions

On upcoming inflation data, we believe it is important to avoid overemphasizing the potentially concerning spate of inflation data that is expected in early 2022. More generally, we plan to avoid major investment decisions that rely upon a short-term macro view and watch for potential overreactions by policymakers and investors to short-term information.

Despite our caution, we generally favor constructing portfolios that we believe offer positive carry relative to their benchmarks, incorporating spreads with an attractive risk-return profile. We are sanguine, after all, on the macro outlook, with economic growth expected to bolster cash flows, which may benefit investors.

Yet, to seek to capture those cash flows, which can move around, diminish, or disappear depending on the macroeconomic and financial situation, requires a rigorous approach to portfolio construction. For example, we generally favor reducing our reliance on beta (broad market performance) positioning, increasing our use of the global opportunity set, subjecting our portfolios to scenario analyses that gauge potential performance, and increasing the liquidity and flexibility of our portfolios to pursue opportunities as they arrive (by leaving room in our risk budgets to do so).

Let's now turn to details on portfolio positioning.

DURATION AND YIELD CURVE

Duration levels: We generally intend to be underweight duration, largely on the basis of the dearth of risk premium that is embedded across the term structure. Given the likelihood for higher volatility, we anticipate active duration management to potentially be a more significant source of alpha than in the past. We continue to believe that duration can act as a diversifier to balance the more risky components of an investment portfolio, yet we monitor potential shifts in correlations.

As we note in our *Secular Outlook*, though a number of transformations may affect the global economy, we expect central banks to keep their policy rates low for years. Market participants appear to concur, and this is acting as a limiting force across the term structure of interest rates.

We generally expect to tilt portfolios having relatively high credit or equity exposure closer toward neutral on duration, with curve positioning run similarly.

Yield curve positioning: We lean toward positioning for a steeper yield curve, though slightly less than usual, given some evidence of weakening in the structural influences that have underpinned the steepener for decades and in light of the recent repricing of short-term rates for forthcoming rate hikes.

Given our secular outlook on central bank rates, we do not envision fixed income yields that *meaningfully* exceed the current level of forward rates, keeping them confined to a relatively tight range. Moreover, we do not expect market participants to build a significant amount of term premia into longer maturities, voiding those maturities of two of the biggest historical influences on yields.

Our macroeconomic outlook also supports our view on curve positioning, with a moderation in inflation expected to limit future rate hikes. This view is somewhat circumspect, however, given the wide range of potential outcomes, warranting modest positioning for curve exposure and utilizing our risk budgets in other areas of investing.

We see a number of opportunities to diversify our curve positioning, including by taking exposures along yield curves in Canada, the U.K., New Zealand, and Australia.

CREDIT

Given our view of continued economic growth and the degree to which markets are prepared for the hawkish pivot effectuated by the world's central banks, we generally are overweight credit, with some caveats. For one, we seek to gain our credit exposure from diversified sources, with cash corporates making up a smaller portion of that exposure given the narrow scope for further contraction in credit spreads. As a substitute and in an effort to bolster the liquidity, carry, convexity, and roll-down of our corporate bond exposures, we lean increasingly toward credit indices, which we believe can therefore provide diversification benefits and demonstrate defensive characteristics.

Our credit specialists continue to identify individual credits warranting exposure, but we are leery of the structural challenges to liquidity in the corporate bond market posed by a breakdown in the principal-agent model, when credit spreads may be wider than fundamentals warrant.

We seek credit exposure from diversified sources, including non-agency U.S. mortgages, select COVID-19 recovery themes, and single-name opportunities

We nonetheless expect that single-name selection is likely to remain a driver of returns in credit markets, including investments in BBB rated names, a segment that we prefer versus A rated names. We are investing in select recovery themes (hotels, aerospace, and tourism), though modestly, as well as financial companies, and in sectors that we believe stand to benefit from the major transformations we have identified.

We continue to seek assets where our firm's credit specialists can extract attractive illiquidity and complexity premiums. Our preferred assets in this regard include a number of structured products and asset-backed securities, including U.S. nonagency mortgage-backed securities (MBS). A shrinking market, we believe it remains filled with attractive structures from the standpoints of seniority, defensive characteristics relative to corporate credit, and cash flows. We are sanguine on the U.S. housing market.

On agency MBS, we generally are underweight, reflecting what we see as rich valuations and the potential for an overreaction to the Fed's reduction in and ending of its monthly bond-buying program, which (prior to tapering) included \$40 billion of agency MBS. From a portfolio perspective, a reduction in MBS holdings may improve the convexity profile of portfolios having MBS in their benchmark.

Our specialists have identified a number of opportunities to diversify credit exposures across countries and regions, and we are investing in them where fitting in our mandates. We are generally guarded on credits in emerging markets.

In contrast to the public credit markets, which are relatively easy for investors to access and thereby prone to richen, the private credit markets are not, and we see select opportunities for eligible investors who can bear the increased risk to consider private assets within their illiquid investment bucket.

INFLATION-LINKED SECURITIES

We view inflation-linked securities both as diversifiers against inflation risks and as proxies for obtaining a modest amount of credit beta. We expect to keep global positioning for linkers close to flat, net of select relative value opportunities identified by our specialists. An eventual end to the Fed's bond-buying program will remove a major sponsor of the market for U.S. Treasury Inflation-Protected Securities (TIPS).

CURRENCIES AND EMERGING MARKETS

We see competing influences tugging at the major exchange rates. We therefore expect to be close to neutral on the U.S. dollar, which could benefit from the Fed's hawkish pivot, yet be harmed by longer-term dynamics such as the large U.S. current account deficit and dependency on foreign money to finance deficits. We expect that our dollar holdings will be determined more by a medley of positions in currencies deemed attractive in their own right. This could well include certain EM currencies, for example, though we see scant opportunity across G-10 currencies.

Select investments in emerging markets look attractive in the context of a diversified portfolio

On emerging market (EM) local and external debt, we are mindful of a number of risks of investing in the volatile asset class, especially amid tighter monetary policy in the U.S. We are nonetheless intrigued by a number of factors that give EM appeal in the context of a diversified portfolio and our preference for a reduced footprint in cash corporate credit instruments.

To be specific, while the historical volatility of EM assets is a reason for caution, their current appeal relates to basic investment principles that can make an asset attractive, including a significant price decline and extreme bearish sentiment. Both weighed on EM assets last year, especially EM local rates, which now have a significant real-yield cushion above developed markets. To us that cushion has value if viewed through a diversification lens.

On emerging markets currencies, we see a few opportunities and we view them as relatively liquid expressions for the EM asset class. More broadly we remain mindful of the idiosyncratic nature of investing in EM and we therefore will rely on our firm's specialists to identify value.

EQUITIES

As our asset allocation team discusses in their recent outlook, "Opportunity Amid Transformation," PIMCO has a constructive view on global equities given the slowing yet positive earnings backdrop. That said, we are preparing for late-cycle dynamics, placing greater attention on security selection. We expect large cap and high quality companies stand to outperform late in the business cycle, consistent with historical patterns. Companies with pricing power also stand to gain, in our view. The semiconductor sector has potential to outperform over the long term, benefiting from strong demand related to transformational themes discussed in our Secular Outlook, including digitalization as well as many parts of the net zero carbon effort. Inflation trends are expected to adversely affect the earnings multiples for share prices, with a decline of a few percentage points likely in the base case.

COMMODITIES

The outlook for commodities markets is nuanced. We are relatively constructive on energy prices, yet we expect the price of crude oil to be constrained by increased energy output in the U.S., albeit more slowly than in past cycles given more disciplined capital deployment. Natural gas prices are supported by strong exports, though increased U.S. output has us more cautious on the outlook for 2022. Gold prices have meaningfully underperformed relative to real yields in our models, bringing prices close to their lowest in 15 years, though through a shortterm lens gold screens only modestly cheap. We are attracted to the cap-and-trade emissions market, which we expect to be strongly supported by the transformation from brown to green. That tailwind along with favorable pricing is why we place the California allowance market as one of our top ideas in the commodities market (for details, read our recent article on California's carbon cap-and-trade market).

ALL ASSETS

To be sure, when considering all the asset classes discussed here, from commodities to bonds, we expect markets to be more volatile than usual, and that will require frequent reassessments of portfolio factor exposures. We take a long-term view, while recognizing the need for continuous assessment of near-term circumstances.

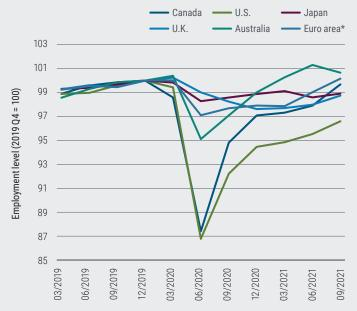
Cyclical Spotlight

TIGHT LABOR MARKETS IN DEVELOPED ECONOMIES

The largest economic contraction in modern history has been followed by the fastest recovery, particularly for labor markets (according to Haver Analytics). Nevertheless, the labor market recovery has been uneven and varied both within and across developed market economies. The extent to which labor markets tighten and wage pressures increase – and are passed through to consumer prices – is a key for the outlook for monetary policy.

We compared six developed market economies to identify where labor markets look relatively tighter. Figure 4 shows overall employment rate trends following the onset of the pandemic; however, government furlough schemes make cross country comparison difficult. After incorporating a broad set of data on labor supply and job search frictions, we believe that the U.S. labor market stands out as being relatively tighter, followed by Australia and the U.K. This is consistent with central bank actions, with the BOE already hiking rates and the Fed and RBA signaling they will follow in 2022.

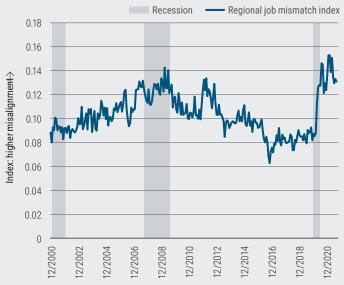
Figure 4: Developed market employment levels pre- and post-pandemic



Source: Haver Analytics, PIMCO as of 3Q 2021

We see several likely reasons why the U.S. stands out. First, the pandemic response relied more heavily on unemployment insurance than furlough schemes, resulting in lower job attachment. Second, according to a number of surveys, U.S. households have higher health anxiety, likely contributing to a larger fall in labor force participation. Third, a larger increase in wealth and a predominately private pension system support more flexible retirement timing. Finally, search frictions are also likely playing a larger role in the U.S. High telework rates have elevated a geographical mismatch between where jobs are demanded and where labor is supplied – see Figure 5.

Figure 5: U.S. regional labor market mismatch index



Source: Lazear and Spletzer (2012), Haver Analytics, PIMCO as of August 2021

As a result, U.S. wage inflation has also accelerated more than other DM economies. For now, wage acceleration remains concentrated in lower-wage service sectors that have seen particularly high search frictions. However, the ultimate impact of wages on inflation will also depend on productivity, and U.S. productivity has outperformed international peers.

Across a number of metrics, U.S. labor markets look tighter. However, after taking productivity into consideration, labor-related inflationary pressures appear similar across DM economies.

^{*} Euro area = France, Germany, Italy, Spain

EMERGING MARKETS: SLOWING MOMENTUM, IDIOSYNCRATIC FACTORS

As crucial contributors to the global economy, emerging markets (EM) face many of the same headwinds and tailwinds as developed markets, but often with idiosyncratic factors that can create both risks and opportunities. The macro outlook for EM in 2022 is mixed, with growth slowing as the recovery matures and with inflation above target - and still rising. Across countries there is a sharp variation in the pace of the recovery given COVID dynamics, commodity reliance, susceptibility to global shocks, and country-specific idiosyncratic events. These may be accentuated in 2022 if there is a sharper divergence in the U.S. recovery versus Europe and China. We forecast GDP-weighted growth across four of the major EM countries - Brazil, Russia, India, and Mexico (BRIM) – to slow to 4.1% year-over-year (y/y) in 2022 from 7.5% y/y in 2021. Economic activity could reach prepandemic levels by the first half of 2022.

Inflation remains a key factor for the EM cyclical outlook, with both headline and core data well above target. While there are some signs of a moderation ahead given recent production trends and slowing growth momentum, we forecast 2022 BRIM headline inflation at 6.2% y/y, unchanged overall from 6.2% y/y 2021, with risks to the upside.

EM monetary policy may tighten over the next few quarters, particularly in emerging Europe and Latin America. Alongside this, we expect the EM fiscal impulse will also be largely contractionary in 2022 as COVID-related support is withdrawn and the large fiscal deficits of 2020 and 2021 are reined in to help stabilize debt ratios.

Overall EM external balances may widen slightly in 2022, but in our view this remains supported by generally stable capital accounts, flexible currency regimes, and the IMF SDR (Special Drawing Rights) allocations granted in 2021, which shored up foreign currency reserves particularly in vulnerable EM countries. The EM ratings cycle has stabilized since the downgrades that followed the onset of the pandemic, and we see low risk of further EM sovereign downgrades over the cyclical horizon. Instead, we are focused on specific EM risk factors including elections in Brazil and Hungary and the resurgence of tensions between Russia and Ukraine.

All investments contain risk and may lose value. Investing in the bond market is subject to risks, including market, interest rate, issuer, credit, inflation risk, and liquidity risk. The value of most bonds and bond strategies are impacted by changes in interest rates. Bonds and bond strategies with longer durations tend to be more sensitive and volatile than those with shorter durations; bond prices generally fall as interest rates rise, and low interest rate environments increase this risk. Reductions in bond counterparty capacity may contribute to decreased market liquidity and increased price volatility. Bond investments may be worth more or less than the original cost when redeemed. Commodities contain heightened risk, including market, political, regulatory and natural conditions, and may not be appropriate for all investors.

Equities may decline in value due to both real and perceived general market, economic and industry conditions. Investing in foreign-denominated and/or-domiciled securities may involve heightened risk due to currency fluctuations, and economic and political risks, which may be enhanced in emerging markets. Currency rates may fluctuate significantly over short periods of time and may reduce the returns of a portfolio. Mortgage- and asset-backed securities may be sensitive to changes in interest rates, subject to early repayment risk, and while generally supported by a government, government-agency or private guarantor, there is no assurance that the guarantor will meet its obligations. References to Agency and non-agency mortgage-backed securities refer to mortgages issued in the United States. Inflation-linked bonds (ILBs) issued by a government are fixed income securities whose principal value is periodically adjusted according to the rate of inflation; ILBs decline in value when real interest rates rise. Treasury Inflation-Protected Securities (TIPS) are ILBs issued by the U.S. government. Private credit involves an investment in non-publically increase the risk of investment loss

Alpha is a measure of performance on a risk-adjusted basis calculated by comparing the volatility (price risk) of a portfolio vs. its risk-adjusted performance to a benchmark index; the excess return relative to the benchmark is alpha. **Beta** is a measure of price sensitivity to market movements. Market beta is 1. **Roll-down** is a form of return that is realized as a bond approaches maturity, assuming an upward sloping yield curve.

The terms "cheap" and "rich" as used herein generally refer to a security or asset class that is deemed to be substantially under- or overpriced compared to both its historical average as well as to the investment manager's future expectations. There is no guarantee of future results or that a security's valuation will ensure a profit or protect against a loss.

The credit quality of a particular security or group of securities does not ensure the stability or safety of an overall portfolio. The quality ratings of individual issues/issuers are provided to indicate the credit-worthiness of such issues/issuer and generally range from AAA, Aaa, or AAA (highest) to D, C, or D (lowest) for S&P, Moody's, and Fitch respectively.

Forecasts, estimates and certain information contained herein are based upon proprietary research and should not be interpreted as investment advice, as an offer or solicitation, nor as the purchase or sale of any financial instrument. Forecasts and estimates have certain inherent limitations, and unlike an actual performance record, do not reflect actual trading, liquidity constraints, fees, and/or other costs. In addition, references to future results should not be construed as an estimate or promise of results that a client portfolio may achieve.

Statements concerning financial market trends or portfolio strategies are based on current market conditions, which will fluctuate. There is no guarantee that these investment strategies will work under all market conditions or are appropriate for all investors and each investor should evaluate their ability to invest for the long term, especially during periods of downturn in the market. Investors should consult their investment professional prior to making an investment decision. Outlook and strategies are subject to change without notice.

This material contains the current opinions of the manager and such opinions are subject to change without notice. This material is distributed for informational purposes only and should not be considered as investment advice or a recommendation of any particular security, strategy or investment product. Information contained herein has been obtained from sources believed to be reliable, but not quaranteed.

PIMCO as a general matter provides services to qualified institutions, financial intermediaries and institutional investors. Individual investors should contact their own financial professional to determine the most appropriate investment options for their financial situation. This is not an offer to any person in any jurisdiction where unlawful or unauthorized. | Pacific Investment Management Company LLC, 650 Newport Center Drive, Newport Beach, CA 92660 is regulated by the United States Securities and Exchange Commission. | PIMCO Europe Ltd (Company No. 2604517) is authorised and regulated by the Financial Conduct Authority (12 Endeavour Square, London E20 1JN) in the UK. The services provided by PIMCO Europe Ltd are not available to retail investors, who should not rely on this communication but contact their financial adviser. | PIMCO Europe GmbH (Company No. 192083, Seidlstr. 24-24a, 80335 Munich, Germany), PIMCO Europe GmbH Italian Branch (Company No. 10005170963), PIMCO Europe GmbH Irish Branch (Company No. 909462), PIMCO Europe GmbH UK Branch (Company No. 2604517) and PIMCO Europe GmbH Spanish Branch (N.I.F. W2765338E) are authorised and regulated by the German Federal Financial Supervisory Authority (BaFin) (Marie- Curie-Str. 24-28, 60439 Frankfurt am Main) in Germany in accordance with Section 15 of the German Securities Institutions Act (WolG). The Italian Branch, Irish Branch, UK Branch and Spanish Branch are additionally supervised by: (1) Italian Branch: the Commissione Nazionale per le Società e la Borsa (CONSOB) in accordance with Article 27 of the Italian Consolidated Financial Act; (2) Irish Branch: the Central Bank of Ireland in accordance with Regulation 43 of the European Union (Markets in Financial Instruments) Regulations 2017, as amended; (3) UK Branch: the Financial Conduct Authority; and (4) Spanish Branch: the Comisión Nacional del Mercado de Valores (CNMV) in accordance with obligations stipulated in articles 168 and 203 to 224, as well as obligations contained in Tile V, Section I of the Law on the Securities Market (LSM) and in articles 111, 114 and 117 of Royal Decree 217/2008, respectively. The services provided by PIMCO Europe GmbH are available only to professional clients as defined in Section 67 para. 2 German Securities Trading Act (WpHG). They are not available to individual investors, who should not rely on this communication. | PIMCO (Schweiz) GmbH (registered in Switzerland, Company No. CH-020.4.038.582-2). The services provided by PIMCO (Schweiz) GmbH are not available to retail investors, who should not rely on this communication but contact their financial adviser. | PIMCO Asia Pte Ltd (Registration No. 199804652K) is regulated by the Monetary Authority of Singapore as a holder of a capital markets services licence and an exempt financial adviser. The asset management services and investment products are not available to persons where provision of such services and products is unauthorised. | PIMCO Asia Limited is licensed by the Securities and Futures Commission for Types 1, 4 and 9 regulated activities under the Securities and Futures Ordinance. PIMCO Asia Limited is registered as a cross-border discretionary investment manager with the Financial Supervisory Commission of Korea (Registration No. 08-02-307). The asset management services and investment products are not available to persons where provision of such services and products is unauthorised. | PIMCO Investment Management (Shanghai) Limited Unit 3638-39, Phase II Shanghai IFC, 8 Century Avenue, Pilot Free Trade Zone, Shanghai, 200120, China (Unified social credit code: 91310115MA1K41MU72) is registered with Asset Management Association of China as Private Fund Manager (Registration No. P1071502, Type: Other) | PIMCO Australia Pty Ltd ABN 54 084 280 508, AFSL 246862. This publication has been prepared without taking into account the objectives, financial situation or needs of investors. Before making an investment decision, investors should obtain professional advice and consider whether the information contained herein is appropriate having regard to their objectives, financial situation and needs. | PIMCO Japan Ltd, Financial Instruments Business Registration Number is Director of Kanto Local Finance Bureau (Financial Instruments Firm) No. 382. PIMCO Japan Ltd is a member of Japan Investment Advisers Association, The Investment Trusts Association, Japan and Type II Financial Instruments Firms Association. All investments contain risk. There is no quarantee that the principal amount of the investment will be preserved, or that a certain return will be realized; the investment could suffer a loss. All profits and losses incur to the investor. The amounts, maximum amounts and calculation methodologies of each type of fee and expense and their total amounts will vary depending on the investment strategy, the status of investment performance, period of management and outstanding balance of assets and thus such fees and expenses cannot be set forth herein. PIMCO Taiwan Limited is managed and operated independently. The reference number of business license of the company approved by the competent authority is (110) Jin Guan Tou Gu Xin Zi No. 020. 40F., No.68, Sec. 5, Zhongxiao E. Rd., Xinyi Dist., Taipei City 110, Taiwan (R.O.C.). Tel: +886 2 8729-5500. | PIMCO Canada Corp. (199 Bay Street, Suite 2050, Commerce Court Station, P.O. Box 363, Toronto, ON, M5L 1G2) services and products may only be available in certain provinces or territories of Canada and only through dealers authorized for that purpose. | PIMCO Latin America Av. Brigadeiro Faria Lima 3477, Torre A, 5° andar São Paulo, Brazil 04538-133. | No part of this publication may be reproduced in any form, or referred to in any other publication, without express written permission. PIMCO is a trademark of Allianz Asset Management of America L.P. in the United States and throughout the world. ©2022, PIMCO.