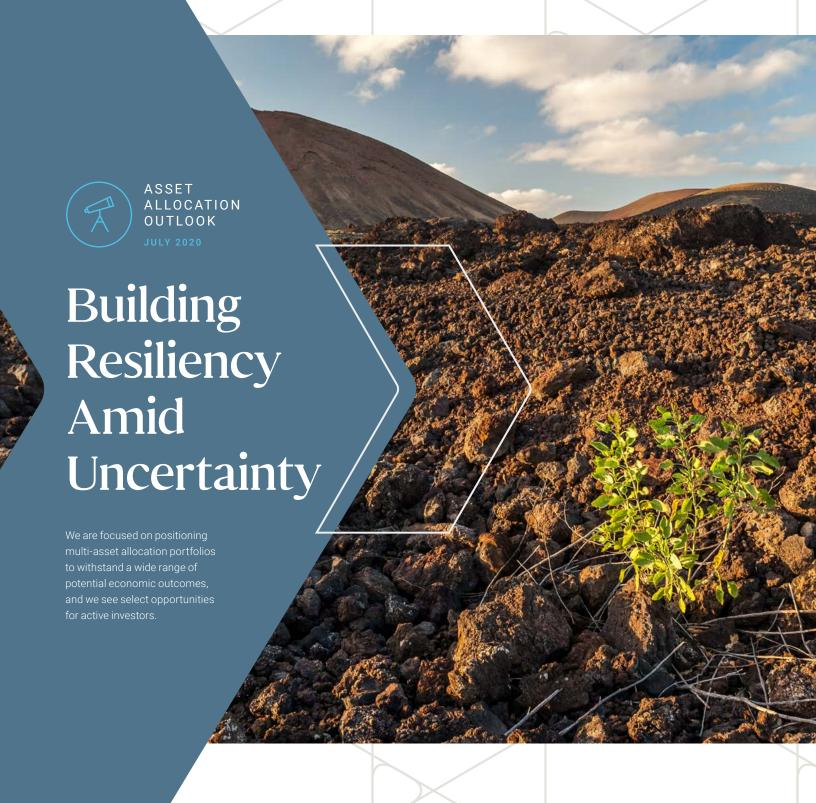
### PIMCO

A company of **Allianz** (ll)



#### **AUTHORS**



**Erin Browne** Portfolio Manager **Asset Allocation** 



**Geraldine Sundstrom** Portfolio Manager Asset Allocation

- · Our baseline economic forecast calls for a gradual but uneven healing of global activity. But we also see substantial risks, and we believe building resilient portfolios is key.
- The pace of the recovery will affect various regions, industries, and individual companies differently, and we believe active management remains critical to add value through sector selection and tactical asset allocation.
- Our analysis suggests that valuations of risk assets (equity and credit) are approximately fair, and we believe investors should maintain a moderate riskon stance while balancing caution with conviction.
- · We favor companies that are positioned to deliver robust earnings despite a tepid macroeconomic environment. This approach emphasizes quality and growth in equity portfolios and "bend but not break" investments in credit markets.







After a decade of steady growth and rising asset prices, economies and financial markets were rocked by the COVID-19 pandemic. The global health crisis forced most governments to lock down their communities, halting economic activity almost overnight and causing financial markets to reprice lower at an unprecedented speed. Policymakers range of future paths. responded with extraordinary monetary and fiscal support measures, leading to an equally

The challenge facing investors today is how to construct portfolios in an environment where asset prices appear disconnected from the real economy and the resolution of the health crisis is murky. Our analysis suggests that valuations of risk assets (equity and credit) are approximately fair, after adjusting for easy financial conditions and assuming a gradual economic recovery. Nonetheless, the distribution of potential economic scenarios

dramatic upside move in risk assets.

over the next 12 months is unusually wide. Will there be a V-shaped recovery as businesses reopen? Or will the emergence of a second wave of the virus further stall economic activity? These questions cannot be answered with certainty. Therefore, investors should consider building portfolios that can weather a



Volatility and uncertainty often lead to great investment opportunities.



PIMCO currently favors a modest risk-on posture within multi-asset portfolios, emphasizing resiliency in equity and credit exposures. As always, robust portfolio diversification is critical, but achieving this requires a multi-faceted approach. Duration, real assets, and currencies all can play an important role. One silver lining is that volatility and uncertainty often lead to great investment opportunities. We believe portfolios that are thoughtfully constructed, well-diversified, and sufficiently nimble should be in the best position to navigate the months ahead.

#### A BUMPY MACROECONOMIC OUTLOOK

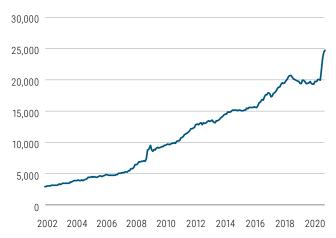
PIMCO's base case is that the economic recovery will be gradual and uneven, with many economies not returning to their pre-crisis GDP levels until 2022. Along with the base case, our outlook encompasses other potential paths, good and bad. Under the optimistic scenario, the rapid development of a medical treatment for the virus would enable economies to re-open and normalize more quickly than is currently anticipated. The pessimistic scenario involves a strong and widespread second wave of the virus that forces governments to renew social distancing policies. This could lead to a doubledip recession and result in permanent business closures and job losses. In aggregate, while our base case assumes a gradual improvement in economic data, the risks appear skewed to the downside. However, it seems fairly clear that policymakers are committed to further easing, even if betterthan-expected economic indicators prevail, creating a plausible upside scenario as well. Read more about PIMCO's economic outlook in a recent blog post, "The Long Climb."

#### **CURRENT STATE OF RISK ASSET VALUATIONS**

It would be an understatement to say that we are going through unprecedented times both in our lives and as investors in financial markets. The pandemic unleashed the fastest bear market in history: At its lowest point, the MSCI All Country World Index hit –32.9% for the year, and it took only 40 calendar days for a –34.8% peak-to-trough correction. Global investment grade credit spreads (per the Bloomberg Barclays Global Aggregate Corporate Index average option-adjusted spread) also widened significantly, exceeding 400 basis points (bps) at the peak.

Yet the bounce has been equally impressive. The deepest and sharpest recession in modern history is being matched with the biggest synchronized monetary and fiscal efforts globally ever seen. (Specific to U.S. policy, learn more in our recent blog posts on the Federal Reserve's actions and on U.S. fiscal relief.) Figure 1 shows one key monetary indicator – the dramatic rise in the size of central bank balance sheets across major economies.

Figure 1: Policy support has been unprecedented; composite balance sheets of Fed, ECB, BOJ, and PBOC (US\$ billions)



Source: Bloomberg as of 18 June 2020. Chart shows aggregated holdings of the Bank of Japan (BOJ), European Central Bank (ECB), U.S. Federal Reserve (Fed), and People's Bank of China (PBOC)

These offsetting forces are now causing confusion on the fair value of risk assets. On one hand, in this poor fundamental environment of collapsing economic activity and rising unemployment, corporate earnings are due to fall precipitously, leverage is likely to increase significantly, dividends have been cut or suspended, and nonperforming loans on banks' balance sheets are likely to rise. On the other hand, policymakers have unleashed a huge fiscal and monetary response in an effort to provide market liquidity, lend support to companies, and provide benefit checks and assistance to households. Furthermore, numerous central banks around the world have acted not only as a lender of last resort, but also as a buyer of last resort, ensuring financial markets operate more smoothly.

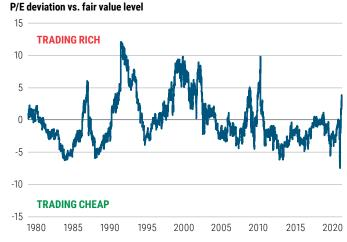
Yet even though volatility in the financial system has decreased significantly since the lows in mid-March and the worst-case economic scenarios seem to have been averted, merely avoiding the worst is not the same as returning to an environment of growing profits and buoyant economic activity. Depending on which side of the optimistic-versus-pessimistic equation one assigns more importance, risk assets could be viewed as "rich" or "cheap." In this environment, approaches that rely solely on valuation anchors and comparisons with history to make this judgment are challenged (or rendered obsolete) because we are encountering unprecedented shocks, and the range of future outcomes remains extremely wide.

Equities valuations traded cheap for most of the last decade, but are now in the "fair" zone.

In such unprecedented times, instead of relying solely on long-term valuation anchors, it helps to utilize approaches that attempt to incorporate both sides of the argument. In Figure 2, we show the result of a simple regression analysis to gauge the current state of equity valuations in light of central bank actions and expectations of economic health. We use U.S. data for this exercise given longer available history to estimate whether the S&P 500's price/earnings (P/E) ratio is rich or cheap given the level of 10-year real yields (as a proxy for central bank action and overall policy support) and consumer sentiment (as a proxy for perceived economic health), also incorporating the rate of inflation.

In this analysis, equities valuations were observed to be cheap for most of the last decade, as low real yields and expansion-level confidence stayed ahead of the rally, and had just hit "fair" in early 2020. Then the sharp sell-off in the first quarter of 2020 dragged equities to record-cheap levels as the market correction was greater than what would have been predicted by the loss of confidence alone. The subsequent rebound has been very strong considering that confidence remains depressed.

Figure 2: U.S. equity valuations are close to fair



Source: PIMCO model as of 18 June 2020

Figure estimates whether the S&P 500's P/E ratio is rich or cheap given the level of 10-year real yields (as a proxy for central bank action and overall policy support) and consumer sentiment (as a proxy for perceived economic health), also incorporating the rate of inflation.

According to this approach, equity valuations currently appear to be in the fair zone. The unexplained risk (or residuals) in the regression can be explained by a range of factors: effects of forward guidance not fully reflected in real yields due to the zero lower bound, stimulus programs affecting corporates but not passed through to consumers, and the market's view on potential future stimulus reducing the risk of a second-wave downturn, for instance. Applying a similar approach to investment grade (IG) and high yield (HY) credit spreads also leads to the same conclusion: that they are currently in roughly fair-valuation territory.

Overall, we believe the performance of procyclical assets over the next few months is likely to be highly influenced by forthcoming news flow. Neither the pandemic and its economic consequences, nor the policy response, is over yet, so one needs to continuously monitor these two offsetting forces. As such, our main takeaway is that in the current environment, we believe investors should maintain a moderate risk-on stance and emphasize relative value opportunities where dislocations remain, thus balancing caution with conviction. What we are quite certain about is that the next few quarters present a great backdrop for active management as sector-level dispersion is likely to remain extremely high. The nature and the pace of the recovery will create many winners and losers, and that should provide a plethora of opportunities to add value through sector selection and tactical asset allocation.

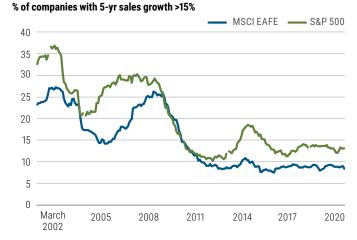
# GLOBAL EQUITIES: EMPHASIZE GROWTH AND QUALITY

The unusually wide range of potential outcomes necessitates a nuanced approach across asset classes. We believe multi-asset portfolios should be structured to ensure a healthy participation if an optimistic V-shaped recovery scenario were to be realized, while remaining resilient if the recovery is slow and the environment remains turbulent. In the current environment we prefer a growth and quality tilt within equities.



PIMCO's expectation is for weak global growth over the next 12 to 24 months, with significant downside risks associated with the current health crisis and rising economic protectionism. Yet an extended period of disinflationary growth doesn't have to be negative for asset prices, but should favor business models and companies with above-average levels of profitability. In contrast, cyclically oriented companies will likely be less resilient if the recovery proves to be slow. For these reasons, we are favoring companies that we believe can reliably generate attractive earnings growth across a range of economic environments, a cohort that has been steadily shrinking over the last few decades (see Figure 3).

Figure 3: High-growth companies are increasingly scarce



Source: FactSet, PIMCO as of 31 May 2020

In our framework, high quality growth favors the U.S. from a regional perspective given its stable profit growth profile and generally high ROE (return on equity) versus the rest of the world (see Figure 4). Despite cheaper valuations, equity regions outside the U.S. tend to have greater sensitivity to the growth cycle and may face stiffer challenges in the near term.

Across equity market regions, we are currently overweight U.S. equities given the higher share of high quality and growth companies. We are also overweight Japan, which has improving quality characteristics, attractive valuations, and cyclical exposure that is more tilted to sectors we favor. We are underweight emerging markets and European equities, as these regions are more cyclical and therefore less resilient to a downside scenario.

From a sector perspective, we favor technology and healthcare where innovation is occurring. We believe disrupters in these industries have the potential to deliver high earnings growth in an otherwise low-growth world. We are also emphasizing companies in other sectors that we believe demonstrate growth, high profitability, free cash flow generation, and balance sheet strength.

Figure 4: Quality and growth metrics for key equity regions and sectors

	Quality	Growth
	Higher Better	Higher Better
MSCIEM	0.04	0.32
MSCI Europe ex U.K.	0.16	0.03
MSCI Japan	0.16	-0.27
MSCI United Kingdom	0.16	-0.09
MSCI United States	0.67	0.16

	Quality	Growth
MSCI AC World Sector	Higher Better	Higher Better
Information technology	0.9	0.3
Consumer staples	0.8	0.0
Healthcare	0.7	0.2
Communication services	0.6	0.4
Materials	0.5	0.0
Consumer discretionary	0.4	0.3
Industrials	0.3	-0.1
Energy	0.0	-0.4
Real estate	-0.3	0.1
Utilities	-0.4	-0.2
Financials	-0.9	0.0

Source: PIMCO calculations based on MSCI index data as of 18 June 2020 The values represent the z-score for each region relative to the global average. For example, 0.67 in column "Quality" and row "U.S." is read as "the U.S. quality score is +0.67 standard deviation higher than the MSCI AC World universe.

# Asset class views for multi-asset portfolios

Below details how we are positioning multi-asset allocation portfolios in light of our global economic outlook.

#### **OVERALL RISK**



Our baseline view is that global economies will gradually recover over the next six to 12 months. We have a modest risk-on posture in multi-asset portfolios, but recognize the distribution of potential paths is wider than usual. We are emphasizing resiliency within procyclical exposures and seeking to access multiple sources of diversification across asset classes.



# U.S.

**EQUITIES** 

**Emerging markets** 

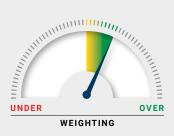


Despite the deterioration in fundamentals, equity valuations appear close to fair after adjusting for easier financial conditions. We favor a modest overweight to equities with a focus on high quality and growth characteristics within sector and country selection. Within countries, this favors the U.S. and Japan over Europe and emerging markets.



# RATES U.S. - + Europe - + Japan - +

High quality duration should continue to provide a defensive ballast in multi-asset portfolios, despite the recent rally in rates. Rates are likely to stay anchored for the foreseeable future given slow economic growth, weak near-term inflation, and central bank intervention. We hold a modest duration overweight and favor the U.S. and Australia within developed markets, as they have more room to fall in a risk-off event versus Europe and Japan.



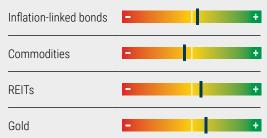
#### **CREDIT**



While credit spreads have widened, there is heightened default risk in lower-quality segments of the corporate credit market. We are overweight credit, favoring high quality corporate issuers and mortgage-backed securities while remaining cautious on high yield corporates. Select opportunities in emerging market credit are attractive as well.



#### **REAL ASSETS**



Inflation is likely to be subdued in the near term and markets have priced in low expectations. However, the significant increase in government debt could result in higher inflation over the long run. We have allocations to gold, real estate investment trusts (REITs), and U.S. Treasury Inflation-Protected Securities (TIPS) as hedges against an inflation surprise, but remain cautious on commodity-related assets.



#### **CURRENCIES**



We are neutral with respect to the U.S. dollar (USD) given a strong rally year to date. We are currently overweight the Japanese yen (JPY) as a risk-off portfolio hedge. While emerging market currencies appear cheap, we remain cautious in the near term given downside risks posed by the global health crisis.



#### **MUNICIPALS**



Following industrywide outflows, the municipal market rallied late in the first half of 2020, aided by unprecedented policy support. While credit downgrade risks remain and muni default rates may tick up from historical averages, PIMCO does not expect a large wave of muni defaults. Looking ahead, we favor overweighting muni allocations – especially high yield munis (for appropriate portfolios) – owing in part to attractive valuations. In addition, we expect municipal demand to be supported by favorable demographics and potentially higher income tax rates.

# TRADITIONAL CREDIT: RELATIVE VALUE OPPORTUNITIES ABOUND

Given the strong market rally across most corporate credit sectors, we are focusing on relative value opportunities and are reducing cyclical exposures on the margin. Owning broad index exposure is no longer as attractive as it was at the end of the first quarter, and credit allocations need to be built on a bond-by-bond basis to achieve maximum portfolio resiliency.

We see compelling opportunities in industries that were hit hard by the crisis but possess strong balance sheets.

We currently prefer high quality investment grade corporates that we think may provide attractive risk-adjusted returns across a range of recovery scenarios. We also see opportunities in select senior financials and bank capital, as well as noncyclical BB rated high yield credits.

In other credit sectors, we are overweight agency mortgagebacked securities (MBS). Agency pass-through securities appear to be trading at attractive valuations and stand to benefit from ongoing policy support. They also provide an opportunity to go up in credit quality while offering similar yield and better liquidity.

Last, we favor European peripherals given their current spreads and because we expect the policy support to continue.

Overall, we are cautious about exposure to highly levered entities in the current environment. PIMCO leverages its size and scale in an effort to negotiate generous terms from debt issuers. We are also working closely with issuers to structure deals such that our investors may benefit from a new issue premium while seeking to build in protections even if this challenged environment lingers for longer than expected.

#### **VALUE FACTOR: A CAPITAL STRUCTURE PERSPECTIVE**

A prominent debate among market participants today is about "growth" versus "value." This topic has attracted increased attention as valuations assigned to "cheap" and "rich" stocks have reached historically wide levels. While the common refrain centers on equities, we believe a holistic approach is important: Multi-asset investors should ask whether to take value factor exposure through equities, or higher up in the capital structure through credit.

Typical features of value companies include a growth challenge, low margin structure, capital-intensive business models, or risk of being disrupted – all characteristics that create headwinds for equity performance. In contrast, return on credit is driven by solvency rather than growth. Corporate credit therefore may continue to perform well in a weak growth environment, especially with additional buffers provided by central bank support.

In order to determine where to assume a value orientation – in equities or in credit – a relevant analysis is to look at the performance across the capital structure of value companies.

Figure 5: U.S. value company universe; historical performance of debt and equity

#### Returns on the debt and equity of U.S. value companies

	Debt Equity					
	Return	Risk	Ret./Risk	Return	Risk	Ret./Risk
1-yr	6.4%	10.1%	0.64	-6.0%	32.9%	-0.18
3-yr	4.4%	6.4%	0.69	0.6%	23.0%	0.03
5-yr	4.2%	5.4%	0.79	3.0%	19.9%	0.15
10-yr	5.0%	3.2%	1.56	11.1%	14.7%	0.76

Source: PIMCO analysis based on monthly returns through 31 May 2020 In this analysis we took the S&P 500 as the universe and selected those companies that also have debt outstanding, yielding approximately 300 names. Then we ranked this narrowed universe on a composite value metric consisting of anchors that included price/earnings, price/book, and free cash flow/enterprise value and imposed a constraint of sector neutrality, which resulted in the top quintile (about 60 companies) of this universe.

We started with the S&P 500 as the universe and selected those companies that also have debt outstanding, yielding approximately 300 names. Then we ranked this narrowed universe on a composite value metric consisting of anchors that included price/earnings, price/book, and free cash flow/enterprise value and imposed a constraint of sector neutrality. Figure 5 shows the performance of the equity and debt of the top quintile (about 60 companies) of this universe.

Over the last 10 years, which was a period of sluggish growth, the credit of these value companies on average has handily outperformed the equity on a risk-adjusted basis. As the next two years are likely to be a period of uneven and sluggish growth, we believe this dynamic may persist.

Of course, investors should not blindly purchase the debt of value companies, as companies with weak growth and weak balance sheets carry much higher risk of default. However, detailed industry and company analysis can help distinguish the challenged from the hopeless.

Figure 6: U.S. value company universe: current characteristics

#### Value companies

	Average	Median	S&P 500	Bloomberg Barclays US IG
P/E	8.0	9.3	19.6	12.2
NTM EV/EBITDA	9.7	9.6	15.5	13.8
3y sales growth	-2.6%	-3.5%	6.2%	2.5%
3y EBITDA growth	-1.3%	-1.8%	8.3%	5.6%
Return on assets	4.3	3.4	9.1	4.7
3y beta	1.4	1.3	1.0	1.1
Net debt/EV	30%	31%	8%	24%
OAS	268	221	107	141
Yield to maturity	3.4	2.8	1.7	2.1
Rating	BBB-	BBB-	AA-	A-

Source: PIMCO, Bloomberg, FactSet as of 18 June 2020

Note: fundamental data in this table is based only on portion of the Barclays Investment Grade Credit Index with U.S. publically traded equity (66% of index). The index includes many non-U.S. companies that issue U.S. debt.

 $\mbox{S\&P}$  500 and U.S. investment grade credit fundamental metrics represent weighted averages.

Value companies based on the universe detailed in Figure 5.

P/E is based on 3-year average NTM EPS (next 12 months earnings per share). 3-year growth is based on 2019–2022, which helps to mitigate the impact of 2020 volatility.

# ATTRACTIVE OPPORTUNITIES IN NONTRADITIONAL CREDIT

Moving beyond the equity and debt of public corporations, dislocations in other parts of the credit markets have created attractive risk/reward opportunities. Similar themes apply; we are focusing on investments that we believe can weather a range of economic outcomes rather than narrowly reaching for yield.

We continue to find value in structured credit markets, particularly AAA rated senior securities backed by a diversified pool of assets; examples include commercial MBS, residential MBS, and collateralized loan obligations (CLOs). Legacy nonagency MBS remain attractive from a valuation perspective. U.S. housing fundamentals entered the COVID-19 crisis with positive momentum. Healthy household balance sheet leverage, good affordability, no excess inventory, and positive home price trends are all supportive. The government response is focused on maintaining stability in the housing sector through foreclosure moratoria, payment forbearance, and other stimulus in an effort to prevent default; indeed, high-frequency data show a recovery in activity and stability in prices.

Within emerging markets (EM), we are emphasizing external debt over asset classes that tend to be highly growth-sensitive, such as EM equities, currencies, and local debt. Many EM countries share features of typical value stocks, such as challenged growth models and weak balance sheets. However, hard currency sovereign bonds issued by countries with stronger balance sheets look attractive.

#### THE NEXT WAVE: PRIVATE DEBT OPPORTUNITIES

Private markets move more slowly than public markets, taking longer for signs of stress to appear. We are starting to see compelling opportunities in certain segments, like CMBS and private loans. We expect further repricing to occur in private debt markets over the next 12 months, reflecting weaker economic conditions and less competition from lenders. Additionally, companies previously able to access traditional sources of financing may be forced to turn to private capital sources. Over the next few years, a wave of bankruptcies may occur in parts of the commercial real estate and corporate markets as highly leveraged borrowers succumb to the challenges posed by new economic realities.



For patient investors with capital to deploy, there should be opportunities to capitalize on dislocations and structure new deals on attractive terms. Markets are also placing a higher price on liquidity, which means that compensation for reduced liquidity has increased.

Credit spreads since 2012 Current Median 654 High yield 453 Bank loans 463 Emerging market external debt 353 **BBB** corporates 165 315 Non-agency RMBS 245 246 AA CLO debt 193 138 **AAA CMBS** AAA prime auto ABS

Figure 7: Credit spreads in public and private markets are at multi-year highs

Source: PIMCO, Bloomberg Barclays, Bank of America, and J.P. Morgan as of 31 May 2020

Historic spread percentiles are calculated using monthly observed OAS on reference securities or indices from 31 Jan 2011 until the as of date on this chart. U.S. HY is the BofA High Yield Index; Bank Loans are represented by the JPMorgan Leveraged Loan Index incepted; Non-Agency RMBS are represented by an Option ARM reference security; BBB Corporates is the Bloomberg Barclays BBB Corporate Index, EM External is the JPMorgan Emerging Market Bond Index; AA CLOs are represented by the JPMorgan CLOIE Index; CMBS 10-yr AAAs are represented by an On The Run Conduit CMBS AAA-rated reference security with spreads tracked since February 2011; Prime Auto ABS; JPMorgan.

For these reasons, we believe opportunistic strategies will play an increasingly important role in many investor portfolios in the coming years, as they seek to achieve their long-run return objectives.

#### RECALIBRATING PORTFOLIO DIVERSIFICATION

Similar to the procyclical portion of a multi-asset portfolio, the risk mitigation component calls for a nuanced approach in the current environment. Instead of relying on duration as the sole anchor to windward, we believe investors need to employ a much broader toolkit consisting of diversifying assets with explicit or implicit government support, risk-off currencies, and alternative assets and strategies.

The core issue facing investors is the paucity of low-risk, perceived "safe" assets with an acceptable level of yield. The policy action and risk aversion in response to COVID-19 has forced developed market sovereign bond yields to even lower levels (see Figure 8).

Figure 8: 10-year government bond yields: Today vs. beginning of 2020



Source: Bloomberg as of 18 June 2020.

Despite the yield backdrop, we believe interest rate duration plays an important role in multi-asset portfolios; many investors experienced the benefit of high quality duration this year amid the sell-off. However, we believe a targeted approach to sourcing duration that focuses on specific regions and parts of the yield curve is needed to maximize return and diversification potential. While term premia are low across the board, we favor the U.S. and Australia given higher yield levels and therefore more room to fall in a flight-to-quality event. We prefer sourcing duration around the 10-year point of the curve in these countries, as most central banks are at the lower bound and curves are flat out to the five-year point. Should a faster-than-expected economic recovery occur, the 30-year point will tend to suffer disproportionately as curves steepen.

Some investors are rightfully concerned whether the stock-bond correlation will remain negative, but as we highlighted in a November 2018 Research paper, "Does the Stock-Bond Correlation Really Matter?" U.S. Treasuries have historically provided a positive nominal return in every single U.S. recession over the past five decades regardless of the sign of their correlation with equities. We think this relationship will continue to hold, although the level of convexity and return potential of duration is limited by the low level of yields.

We believe a well-diversified and targeted duration position should be complemented with other risk-mitigating assets. The opportunity set can consist of risk-off currencies such as the Japanese yen and Swiss franc, high quality assets receiving policy support such as agency MBS and AA/AAA rated IG corporates, as well as diversifying alternative strategies.

Investors can also consider allocations to gold, which tends to be a resilient asset and has delivered diversification in many past recessions and periods of high macro uncertainty. We note that a majority of movement in gold prices can be explained by movement in real yields. When real yields rise, gold prices tend to fall to maintain its demand relative to other investment opportunities, and when real yields fall, gold prices

tend to rise. Investors should be aware of this relationship because it has important implications for the role gold can play in their portfolios. Based on our valuation model of gold and real yields (see Figure 9), we believe gold is currently slightly cheap versus real yields.

Figure 9: Gold vs. real yields; relative value over the last three years



Source: PIMCO as of 18 June 2020

While the approach we outline above of "diversify your diversifiers" is necessary, it may not be sufficient. Every effort should be made to ensure that the offensive portion of the portfolio on its own is highly diversified and robust across a range of recovery scenarios, as we highlighted in the previous section. The ability to be tactical in response to evolving macro and health conditions is going to be critical in managing downside risk and underscores the importance of ensuring that a portfolio is carefully managing its liquidity profile and is compensated for less liquid exposures.

#### CONCLUSION

While PIMCO's baseline economic forecast calls for a gradual healing of global activity through the second half of 2020 and into 2021, the range of potential outcomes is wide and uncertainty is high. In such an environment, building resiliency in portfolios is key, with a focus on hedging the downside risk while also maintaining positive upside convexity.

We believe equities and corporate credit are fairly valued when adjusting for real interest rates, economic resilience, and the level of inflation. As such, we favor a moderate risk-on stance in multi-asset portfolios with a focus on companies with strong secular or thematic growth drivers that are positioned to deliver robust earnings in a tepid macro environment. This approach favors quality and growth over cyclical risk in equity portfolios, and favors "bend but not break" investments in credit markets.

In an environment where risks remain skewed to the downside, we believe portfolio diversifiers remain crucial to helping insulate investors from adverse scenarios. High quality, "safe haven" assets like duration continue to play an important role in portfolio construction, despite record low yields. However, we suggest investors employ a much broader toolkit consisting of diversifying assets with explicit or implicit government support, risk-off currencies, as well as alternative assets and strategies. Portfolios that are thoughtfully constructed, well-diversified, and sufficiently nimble will likely be in the best position to navigate the months ahead.

The authors would like to thank Bill Smith, Emmanuel Sharef, Brendon Shvetz, Ashish Tiwari, Jason Odom, and Dan Phillipson for their contributions to this paper.

#### Past performance is not a guarantee or a reliable indicator of future results.

All investments contain risk and may lose value. Investing in the bond market is subject to risks, including market, interest rate, issuer, credit, inflation risk, and liquidity risk. The value of most bonds and bond strategies are impacted by changes in interest rates. Bonds and bond strategies with longer durations tend to be more sensitive and volatile than those with shorter durations; bond prices generally fall as interest rates rise, and low interest rate environments increase this risk. Reductions in bond counterparty capacity may contribute to decreased market liquidity and increased price volatility. Bond investments may be worth more or less than the original cost when redeemed. Sovereign securities are generally backed by the issuing government. Obligations of U.S. government agencies and authorities are supported by varying degrees, but are generally not backed by the full faith of the U.S. government. Portfolios that invest in such securities are not guaranteed and will fluctuate in value. Inflation-linked bonds (ILBs) issued by a government are fixed income securities whose principal value is periodically adjusted according to the rate of inflation; ILBs decline in value when real interest rates rise. Income from municipal bonds is exempt from federal income tax and may be subject to state and local taxes and at times the alternative minimum tax. Equities may decline in value due to both real and perceived general market, economic and industry conditions. Mortgage- and asset-backed securities may be sensitive to changes in interest rates, subject to early repayment risk, and while generally supported by a government, government-agency or private guarantor, there is no assurance that the guarantor will meet its obligations. **REITs** are subject to risk, such as poor performance by the manager, adverse changes to tax laws or failure to qualify for tax-free pass-through of income. Collateralized Loan Obligations (CLOs) may involve a high degree of risk and are intended for sale to qualified investors only. Investors may lose some or all of the investment and there may be periods where no cash flow distributions are received. CLOs are exposed to risks such as credit, default, liquidity, management, volatility, interest rate and credit risk. High yield, lower-rated securities involve greater risk than higher-rated securities; portfolios that invest in them may be subject to greater levels of credit and liquidity risk than portfolios that do not. Investing in foreign-denominated and/or -domiciled securities may involve heightened risk due to currency fluctuations, and economic and political risks, which may be enhanced in emerging markets. Currency rates may fluctuate significantly over short periods of time and may reduce the returns of a portfolio. Commodities contain heightened risk, including market, political, regulatory and natural conditions, and may not be suitable for all investors. Private investment strategies involve a high degree of risk and prospective investors are advised that these strategies are appropriate only for persons of adequate financial means who have no need for liquidity with respect to their investment and who can bear the economic risk, including the possible complete loss, of their investment. **Diversification** does not ensure against loss.

The **credit quality** of a particular security or group of securities does not ensure the stability or safety of an overall portfolio. The quality ratings of individual issues/issuers are provided to indicate the credit-worthiness of such issues/issuer and generally range from AAA, Aaa, or AAA (highest) to D, C, or D (lowest) for S&P, Moody's, and Fitch respectively.

**Management risk** is the risk that the investment techniques and risk analyses applied by an investment manager will not produce the desired results, and that certain policies or developments may affect the investment techniques available to the manager in connection with managing the strategy.

There is no guarantee that these investment strategies will work under all market conditions or are appropriate for all investors and each investor should evaluate their ability to invest long-term, especially during periods of downturn in the market. Investors should consult their investment professional prior to making an investment decision.

Forecasts, estimates and certain information contained herein are based upon proprietary research and should not be interpreted as investment advice, as an offer or solicitation, nor as the purchase or sale of any financial instrument. Forecasts and estimates have certain inherent limitations, and unlike an actual performance record, do not reflect actual trading, liquidity constraints, fees, and/or other costs. In addition, references to future results should not be construed as an estimate or promise of results that a client portfolio may achieve.

The terms "cheap" and "rich" as used herein generally refer to a security or asset class that is deemed to be substantially under- or overpriced compared to both its historical average as well as to the investment manager's future expectations. There is no guarantee of future results or that a security's valuation will ensure a profit or protect against a loss

A "safe haven" is an investment that is perceived to be able to retain or increase in value during times of market volatility. Investors seek safe havens to limit their exposure to losses in the event of market turbulence. All investments contain risk and may lose value.

**Beta** is a measure of price sensitivity to market movements. Market beta is 1. **Correlation** is a statistical measure of how two securities move in relation to each other. **Duration** is the measure of a bond's price sensitivity to interest rates and is expressed in years. The **option adjusted spread (OAS)** measures the spread over a variety of possible interest rate paths. A security's OAS is the average earned over Treasury returns, taking multiple future interest rate scenarios into account. **P/E Ratio**, Weighted Average Market Cap. and Median Market Cap. are the averages of the P/E and market capitalization of the issues held by the portfolio. P/E is a ratio of security price to earnings per share. Typically, an undervalued security is characterized by a low P/E ratio, while an overvalued security is characterized by a high P/E ratio.

PIMCO as a general matter provides services to qualified institutions, financial intermediaries and institutional investors. Individual investors should contact their own financial professional to determine the most appropriate investment options for their financial situation. This material contains the opinions of the manager and such opinions are subject to change without notice. This material has been distributed for informational purposes only and should not be considered as investment advice or a recommendation of any particular security, strategy or investment product. It is not possible to invest directly in an unmanaged index. Information contained herein has been obtained from sources believed to be reliable, but not guaranteed. No part of this material may be reproduced in any form, or referred to in any other publication, without express written permission. PIMCO is a trademark of Allianz Asset Management of America L.P. in the United States and throughout the world. ©2020, PIMCO.